
XLamp[®] XP-L2 LEDs



PRODUCT DESCRIPTION

The XLamp® XP-L2 LED is Cree LED's • highest performing high-density discrete LED. Leveraging key elements of Cree LED's • SC5 Technology® Platform, the high-power XP-L2 LED improves the lumen density, voltage characteristics and reliability of the • XP-L LED in the same 3.45 mm x 3.45 mm • package. This best-in-class performance • enables lighting manufacturers to deliver • differentiated solutions at lower system • costs for applications such as roadway, • outdoor area, spot and high-bay lighting. •

FEATURES

- Available in white, 70-CRI white, 80-CRI white and 90-CRI white
- Broadcast color option at 5700 K provides maximum performance for TV events that require extremely high TLCI
- ANSI-compatible chromaticity bins
- Binned at 85 °C
- Maximum drive current: 3000 mA
- Low thermal resistance: 0.6 °C/W
- Wide viewing angle: 125°
- Unlimited floor life at ≤ 30 °C/85% RH
- Reflow solderable JEDEC J-STD-020C
- Electrically neutral thermal path
- RoHS and REACH compliant
- UL[®] recognized component (E349212)

TABLE OF CONTENTS

Characteristics 2
Order Codes Suggested for New Designs -
EasyWhite® Order Codes and Bins 3
Order Codes Suggested for New Designs -
ANSI Order Codes and Bins 6
Flux Characteristics - Broadcast Order
Codes and Bins 10
Relative Spectral Power Distribution 11
Relative Flux vs. Junction Temperature 11
Electrical Characteristics12
Relative Flux vs. Current 12
Relative Chromaticity vs. Current 13
Relative Chromaticity vs. Temperature 13
Typical Spatial Distribution14
Thermal Design 14
Performance Groups - Luminous Flux 15
Performance Groups - Chromaticity 16
EasyWhite® Kits Plotted on ANSI Standard
Chromaticity Regions18
ANSI Kits Plotted on ANSI Standard
Chromaticity Regions19
Standard Chromaticity Kits21
Bin and Order Code Formats21
Reflow Soldering Characteristics 22
Notes
Mechanical Dimensions 25
Tape and Reel27
Packaging29
Appendix - Order Codes Not for New
Designs



Cree LED / 4001 E. Hwy. 54, Suite 2000 / Durham, NC 27709 USA / +1.919.313.5330 / www.cree-led.com

© 2016-2024 Cree LED. The information in this document is subject to change without notice. Cree®, the Cree logo, the Cree LED logo, XLamp®, EasyWhite® and SC5 Technology® are registered trademarks of Cree LED. UL® and the UL logo are registered trademarks of UL LLC. Other trademarks, product, and company names are the property of their respective owners and do not imply specific product and/or vendor endorsement, sponsorship or association.

CHARACTERISTICS

Characteristics	Unit	Minimum	Typical	Maximum
Thermal resistance, junction to solder point ^o	°C/W		0.6	
Viewing angle (FWHM)	degrees		125	
Temperature coefficient of voltage	mV/°C		-1.3	
ESD withstand voltage (HBM per Mil-Std-883D)			Class 3B	
DC forward current	mA			3000
Reverse voltage	V			1
Forward voltage (@ 1050 mA, 85 °C)	V		2.79	3.10
LED junction temperature	°C			150

Note:

Thermal resistance measurement was performed per the JEDEC JESD51-14 standard. See the Thermal Resistance Measurement application note for more details.

ORDER CODES SUGGESTED FOR NEW DESIGNS - EASYWHITE® ORDER CODES AND BINS (T₁ = 85 °C)

The following table provides order codes for XLamp XP-L2 LEDs. For a complete description of the order code nomenclature, please see the Bin and Order Code Formats section (page 21). For definitions of the chromaticity kits, please see the Standard Chromaticity Kits section (page 21).

Nominal	с	RI	Minir	num Lumino @1050 m/			2-Step		3-Step		5-Step
ССТ	Min	Тур	Flux Bin	Flux (lm) @ 85 °C	Flux (lm) @ 25 °C*	Group	Order Code	Group	Order Code	Group	Order Code
			W3	520	571						XPLBWT-00-0000- 000BW350E
	70		W2	500	549					50E	XPLBWT-00-0000- 000BW250E
			V6	480	527						XPLBWT-00-0000- 000BV650E
			V6	480	527				XPLBWT-00-0000- 000HV650G		
5000 K	80		V5	460	505			50G	XPLBWT-00-0000- 000HV550G		
			V4	440	483				XPLBWT-00-0000- 000HV450G		
			V3	420	461				XPLBWT-00-0000- 000UV350G		
	90		V2	400	439			50G	XPLBWT-00-0000- 000UV250G		
			U6	380	417				XPLBWT-00-0000- 000UU650G		
			W3	520	571						XPLBWT-00-0000- 000BW345E
	70		W2	500	549					45E	XPLBWT-00-0000- 000BW245E
			V6	480	527					XPLBWT-00-0000-	
4500 K	00		V5	460	505			450	XPLBWT-00-0000- 000HV545G		
	80		V4	440	483			45G	XPLBWT-00-0000- 000HV445G		
	00		V2	400	439			450	XPLBWT-00-0000- 000UV245G		
	90	90	U6	380	417			45G	XPLBWT-00-0000- 000UU645G		

Notes

- For additional order codes NOT recommended for new designs please see the Appendix section starting on page 30.
- Cree LED maintains a tolerance of ±7% on flux and power measurements, ±0.005 on chromaticity (CCx, CCy) measurements and a tolerance of ±2 on CRI measurements. See the Measurements section (page 23).
- XLamp XP-L2 LED order codes specify only a minimum flux bin and not a maximum. Cree LED may ship reels in flux bins higher than the minimum specified by the order code without advance notice. Shipments will always adhere to the chromaticity bin restrictions specified by the order code.
- * Flux values @ 25 °C are calculated and for reference only.

ORDER CODES SUGGESTED FOR NEW DESIGNS - EASYWHITE[®] ORDER CODES AND BINS (T_j = 85 °C) - CONTINUED

Nominal	с	RI	Minir	num Lumino @1050 m/			2-Step		3-Step	5-Step	
ССТ	Min	Тур	Flux Bin	Flux (lm) @ 85 °C	Flux (lm) @ 25 °C*	Group	Order Code	Group	Order Code	Group	Order Code
			W3	520	571						XPLBWT-00-0000- 000BW340E
	70		W2	500	549					40E	XPLBWT-00-0000- 000BW240E
			V6	480	527						XPLBWT-00-0000- 000BV640E
4000 K			V5	460	505			40.0	XPLBWT-00-0000- 000HV540G		
	80		V4	440	483			40G	XPLBWT-00-0000- 000HV440G		
			V2	400	439	4011	XPLBWT-00-0000- 000UV240H	10.0	XPLBWT-00-0000- 000UV240G		
	90		U6	380	417	40H	XPLBWT-00-0000- 000UU640H	40G	XPLBWT-00-0000- 000UU640G		
	70		V6	480	527					0.55	XPLBWT-00-0000- 000BV635E
	70		V5	460	505					35E	XPLBWT-00-0000- 000BV535E
0500 1/	80		V5	460	505			050	XPLBWT-00-0000- 000HV535G		
3500 K		0	V4	440	483			35G	XPLBWT-00-0000- 000HV435G		
			U6	380	417	0511	XPLBWT-00-0000- 000UU635H	250	XPLBWT-00-0000- 000UU635G		
	90		U5	360	395	35H	XPLBWT-00-0000- 000UU535H	35G	XPLBWT-00-0000- 000UU535G		
	70		V6	480	527					205	XPLBWT-00-0000- 000BV630E
	70		V5	460	505					30E	XPLBWT-00-0000- 000BV530E
2000 K			V4	440	483			200	XPLBWT-00-0000- 000HV430G		
3000 K	80		V3	420	461			30G	XPLBWT-00-0000- 000HV330G		
	00	U5	360	395	30H	XPLBWT-00-0000- 000UU530H	30G	XPLBWT-00-0000- 000UU530G			
	90		U4	340	373	30H	XPLBWT-00-0000- 000UU430H	306	XPLBWT-00-0000- 000UU430G		

Notes

- For additional order codes NOT recommended for new designs please see the Appendix section starting on page 30.
- Cree LED maintains a tolerance of ±7% on flux and power measurements, ±0.005 on chromaticity (CCx, CCy) measurements and a tolerance of ±2 on CRI measurements. See the Measurements section (page 23).
- XLamp XP-L2 LED order codes specify only a minimum flux bin and not a maximum. Cree LED may ship reels in flux bins higher than the minimum specified by the order code without advance notice. Shipments will always adhere to the chromaticity bin restrictions specified by the order code.
- * Flux values @ 25 °C are calculated and for reference only.

© 2016-2024 Cree LED. The information in this document is subject to change without notice. Cree®, the Cree logo, the Cree LED logo, XLamp®, EasyWhite® and SC5 Technology® are registered trademarks of Cree LED. UL® and the UL logo are registered trademarks of UL LLC. Other trademarks, product, and company names are the property of their respective owners and do not imply specific product and/or vendor endorsement, sponsorship or association.



ORDER CODES SUGGESTED FOR NEW DESIGNS - EASYWHITE® ORDER CODES AND BINS (T_j = 85 °C) - CONTINUED

Nominal CCT	CRI		Minimum Luminous Flux @1050 mA		2-Step		3-Step		5-Step		
	Min Typ		Flux Bin	Flux (lm) @ 85 °C	Flux (lm) @ 25 °C*	Group	Order Code	Group	Order Code	Group	Order Code
	80		V3	420	461			27G	XPLBWT-00-0000- 000HV327G		
2700 K	80		V2	400	439			270	XPLBWT-00-0000- 000HV227G		
2700 K	700 K 90		U4	340	373	27H	XPLBWT-00-0000- 000UU427H	270	XPLBWT-00-0000- 000UU427G		
			U3	320	351	2/11	XPLBWT-00-0000- 000UU327H	27G	XPLBWT-00-0000- 000UU327G		

Notes

- · For additional order codes NOT recommended for new designs please see the Appendix section starting on page 30.
- Cree LED maintains a tolerance of ±7% on flux and power measurements, ±0.005 on chromaticity (CCx, CCy) measurements and a tolerance of ±2 on CRI measurements. See the Measurements section (page 23).
- XLamp XP-L2 LED order codes specify only a minimum flux bin and not a maximum. Cree LED may ship reels in flux bins higher than the minimum specified by the order code without advance notice. Shipments will always adhere to the chromaticity bin restrictions specified by the order code.
- * Flux values @ 25 °C are calculated and for reference only.

© 2016-2024 Cree LED. The information in this document is subject to change without notice. Cree[®], the Cree logo, the Cree LED logo, XLamp[®], EasyWhite[®] and SC5 Technology[®] are registered trademarks of Cree LED. UL[®] and the UL logo are registered trademarks of UL LLC. Other trademarks, product, and company names are the property of their respective owners and do not imply specific product and/or vendor endorsement, sponsorship or association.

ORDER CODES SUGGESTED FOR NEW DESIGNS - ANSI ORDER CODES AND BINS (T_ = 85 $^\circ\text{C}$)

The following table provides order codes for XLamp XP-L2 LEDs. For a complete description of the order code nomenclature, please see the Bin and Order Code Formats section (page 21). For definitions of the chromaticity kits, please see the Standard Chromaticity Kits section (page 21).

Chrom	naticity	Minimu	m Luminous @ 1050 mA	Flux (lm)		Order	Codes		
Kit	сст	Flux Bin	Flux (lm) @ 85 °C	Flux (lm) @ 25 °C*	No Minimum CRI	70 CRI Minimum	80 CRI Minimum	90 CRI Minimum	
		W2	500	549	XPLBWT-00-0000- 0000W20DT	XPLBWT-00-0000- 000BW20DT			
57	7000 //	V6	480	527	XPLBWT-00-0000- 0000V60DT	XPLBWT-00-0000- 000BV60DT			
DT	7000 K	V5	460	505			XPLBWT-00-0000- 000HV50DT		
		V4	440	483			XPLBWT-00-0000- 000HV40DT		
		W3	520	571	XPLBWT-00-0000- 0000W30CB	XPLBWT-00-0000- 000BW30CB			
	6500 K	W2	500	549	XPLBWT-00-0000- 0000W20CB	XPLBWT-00-0000- 000BW20CB			
		V6	480	527		XPLBWT-00-0000- 000BV60CB			
СВ		V5	460	505			XPLBWT-00-0000- 000HV50CB		
		V4	440	483			XPLBWT-00-0000- 000HV40CB		
			V3	420	461				XPLBWT-00-0000- 000UV30CB
		V2	400	439				XPLBWT-00-0000- 000UV20CB	
		W3	520	571	XPLBWT-00-0000- 0000W30E1	XPLBWT-00-0000- 000BW30E1			
				W2	500	549	XPLBWT-00-0000- 0000W20E1	XPLBWT-00-0000- 000BW20E1	
E1	6500 K	V6	480	527		XPLBWT-00-0000- 000BV60E1			
		V5	460	505			XPLBWT-00-0000- 000HV50E1		
		V4	440	483			XPLBWT-00-0000- 000HV40E1		

Notes

- For additional order codes NOT recommended for new designs please see the Appendix section starting on page 30.
- Cree LED maintains a tolerance of ±7% on flux and power measurements, ±0.005 on chromaticity (CCx, CCy) measurements and a tolerance of ±2 on CRI measurements. See the Measurements section (page 23).
- XLamp XP-L2 LED order codes specify only a minimum flux bin and not a maximum. Cree LED may ship reels in flux bins higher than the minimum specified by the order code without advance notice. Shipments will always adhere to the chromaticity bin restrictions specified by the order code.
- * Flux values @ 25 °C are calculated and for reference only.



ORDER CODES SUGGESTED FOR NEW DESIGNS - ANSI ORDER CODES AND BINS (T_j = 85 °C) - CONTINUED

Chrom	aticity	Minimu	m Luminous @ 1050 mA	Flux (lm)		Order	Codes					
Kit	сст	Flux Bin	Flux (lm) @ 85 °C	Flux (lm) @ 25 °C*	No Minimum CRI	70 CRI Minimum	80 CRI Minimum	90 CRI Minimum				
		W3	520	571	XPLBWT-00-0000- 0000W30DV	XPLBWT-00-0000- 000BW30DV						
		W2	500	549	XPLBWT-00-0000- 0000W20DV	XPLBWT-00-0000- 000BW20DV						
	5700 K	V6	480	527		XPLBWT-00-0000- 000BV60DV	XPLBWT-00-0000- 000HV60DV					
DV		V5	460	505			XPLBWT-00-0000- 000HV50DV					
		V4	440	483			XPLBWT-00-0000- 000HV40DV					
		V3	420	461				XPLBWT-00-0000- 000UV30DV				
		V2	400	439				XPLBWT-00-0000- 000UV20DV				
						W3	520	571	XPLBWT-00-0000- 0000W30E2	XPLBWT-00-0000- 000BW30E2		
		W2	500	549	XPLBWT-00-0000- 0000W20E2	XPLBWT-00-0000- 000BW20E2						
		V6	480	527		XPLBWT-00-0000- 000BV60E2	XPLBWT-00-0000- 000HV60E2					
E2	5700 K	5700 K	V5	460	505			XPLBWT-00-0000- 000HV50E2				
LZ		V4	440	483			XPLBWT-00-0000- 000HV40E2					
		V3	420	461				XPLBWT-00-0000- 000UV30E2				
		V2	400	439				XPLBWT-00-0000- 000UV20E2				
		U6	380	417				XPLBWT-00-0000- 000UU60E2				

Notes

- · For additional order codes NOT recommended for new designs please see the Appendix section starting on page 30.
- Cree LED maintains a tolerance of ±7% on flux and power measurements, ±0.005 on chromaticity (CCx, CCy) measurements and a tolerance of ±2 on CRI measurements. See the Measurements section (page 23).
- XLamp XP-L2 LED order codes specify only a minimum flux bin and not a maximum. Cree LED may ship reels in flux bins higher than the minimum specified by the order code without advance notice. Shipments will always adhere to the chromaticity bin restrictions specified by the order code.
- * Flux values @ 25 °C are calculated and for reference only.

© 2016-2024 Cree LED. The information in this document is subject to change without notice. Cree®, the Cree logo, the Cree LED logo, XLamp®, EasyWhite® and SC5 Technology® are registered trademarks of Cree LED. UL® and the UL logo are registered trademarks of UL LLC. Other trademarks, product, and company names are the property of their respective owners and do not imply specific product and/or vendor endorsement, sponsorship or according to the cree logo.



ORDER CODES SUGGESTED FOR NEW DESIGNS - ANSI ORDER CODES AND BINS (T_ = 85 °C) - CONTINUED

Chrom	naticity	Minimu	m Luminous @ 1050 mA			Order Codes	
Kit	сст	Flux Bin	Flux (lm) @ 85 °C	Flux (lm) @ 25 °C*	70 CRI Minimum	80 CRI Minimum	90 CRI Minimum
		W3	520	571	XPLBWT-00-0000-000BW30E3		
		W2	500	549	XPLBWT-00-0000-000BW20E3		
		V6	480	527	XPLBWT-00-0000-000BV60E3	XPLBWT-00-0000-000HV60E3	
E3	5000 K	V5	460	505		XPLBWT-00-0000-000HV50E3	
E3	5000 K	V4	440	483		XPLBWT-00-0000-000HV40E3	
		V3	420	461			XPLBWT-00-0000-000UV30E3
		V2	400	439			XPLBWT-00-0000-000UV20E3
		U6	380	417			XPLBWT-00-0000-000UU60E3
		W3	520	571	XPLBWT-00-0000-000BW30E4		
		W2	500	549	XPLBWT-00-0000-000BW20E4		
		V6	480	527	XPLBWT-00-0000-000BV60E4		
E4	4500 K	V5	460	505		XPLBWT-00-0000-000HV50E4	
L4	4300 K	V4	440	483		XPLBWT-00-0000-000HV40E4	
		V3	420	461			
		V2	400	439			XPLBWT-00-0000-000UV20E4
		U6	380	417			XPLBWT-00-0000-000UU60E4
		W3	520	571	XPLBWT-00-0000-000BW30E5		
		W2	500	549	XPLBWT-00-0000-000BW20E5		
		V6	480	527	XPLBWT-00-0000-000BV60E5		
E5	4000 K	V5	460	505		XPLBWT-00-0000-000HV50E5	
LJ	4000 K	V4	440	483		XPLBWT-00-0000-000HV40E5	
		V3	420	461			
		V2	400	439			XPLBWT-00-0000-000UV20E5
		U6	380	417			XPLBWT-00-0000-000UU60E5
		V6	480	527	XPLBWT-00-0000-000BV60E6		
		V5	460	505	XPLBWT-00-0000-000BV50E6	XPLBWT-00-0000-000HV50E6	
		V4	440	483		XPLBWT-00-0000-000HV40E6	
E6	3500 K	V3	420	461			
		V2	400	439			
		U6	380	417			XPLBWT-00-0000-000UU60E6
		U5	360	395			XPLBWT-00-0000-000UU50E6

Notes

- For additional order codes NOT recommended for new designs please see the Appendix section starting on page 30.
- Cree LED maintains a tolerance of ±7% on flux and power measurements, ±0.005 on chromaticity (CCx, CCy) measurements and a tolerance of ±2 on CRI measurements. See the Measurements section (page 23).
- XLamp XP-L2 LED order codes specify only a minimum flux bin and not a maximum. Cree LED may ship reels in flux bins higher than the minimum specified by the order code without advance notice. Shipments will always adhere to the chromaticity bin restrictions specified by the order code.
- * Flux values @ 25 °C are calculated and for reference only.



Chron	naticity	Minimum Luminous Flux (lm) @ 1050 mA			Order Codes						
Kit	сст	Flux Bin	Flux (lm) @ 85 °C	Flux (lm) @ 25 °C*	70 CRI Minimum	80 CRI Minimum	90 CRI Minimum				
		V6	480	527	XPLBWT-00-0000-000BV60E7						
		V5	460	505	XPLBWT-00-0000-000BV50E7						
		V4	440	483		XPLBWT-00-0000-000HV40E7					
E7	3000 K	V3	420	461		XPLBWT-00-0000-000HV30E7					
E7	3000 K	V2	400	439							
		U6	380	417							
		U5	360	395			XPLBWT-00-0000-000UU50E7				
		U4	340	373			XPLBWT-00-0000-000UU40E7				
		V3	420	461		XPLBWT-00-0000-000HV30E8					
		V2	400	439		XPLBWT-00-0000-000HV20E8					
E8	2700 K	U6	380	417							
Eð	2700 K	U5	360	395							
		U4	340	373			XPLBWT-00-0000-000UU40E8				
		U3	320	351			XPLBWT-00-0000-000UU30E8				

ORDER CODES SUGGESTED FOR NEW DESIGNS - ANSI ORDER CODES AND BINS (T_ = 85 $^\circ\text{C}$) - Continued

Notes

- For additional order codes NOT recommended for new designs please see the Appendix section starting on page 30.
- Cree LED maintains a tolerance of ±7% on flux and power measurements, ±0.005 on chromaticity (CCx, CCy) measurements and a tolerance of ±2 on CRI measurements. See the Measurements section (page 23).
- XLamp XP-L2 LED order codes specify only a minimum flux bin and not a maximum. Cree LED may ship reels in flux bins higher than the minimum specified by the order code without advance notice. Shipments will always adhere to the chromaticity bin restrictions specified by the order code.
- * Flux values @ 25 °C are calculated and for reference only.

© 2016-2024 Cree LED. The information in this document is subject to change without notice. Cree®, the Cree logo, the Cree LED logo, XLamp®, EasyWhite® and SC5 Technology® are registered trademarks of Cree LED. UL® and the UL logo are registered trademarks of UL LLC. Other trademarks, product, and company names are the property of their respective owners and do not imply specific product and/or vendor endorsement, sponsorship or association.

FLUX CHARACTERISTICS - BROADCAST ORDER CODES AND BINS (T_J = 85 °C)

The following table provides order codes for XLamp XP-L2 Broadcast LEDs. For a complete description of the order code nomenclature, please see the Bin and Order Code Formats section (page 21). For definitions of the chromaticity kits, please see the Standard Chromaticity Kits section (page 21).

Chrom	Chromaticity Minimum Luminous Flux (Im) @ 1050 mA		Order Codes					
Kit	сст	CT Flux Bin Flux (Im) @ 85 °C @ 25 °C*			90 CRI Minimum 90 TLCI Minimum	95 CRI Minimum 95 TLCI Minimum		
	V2		400	439	XPLBWT-00-B001-A00UV20E2			
E2	5700 K	U6	380	417	XPLBWT-00-B001-A00UU60E2			
EZ	5700 K	5700 K	5700 K	U5	360	395		XPLBWT-00-B001-A00ZU50E2
			340	373		XPLBWT-00-B001-A00ZU40E2		

Notes

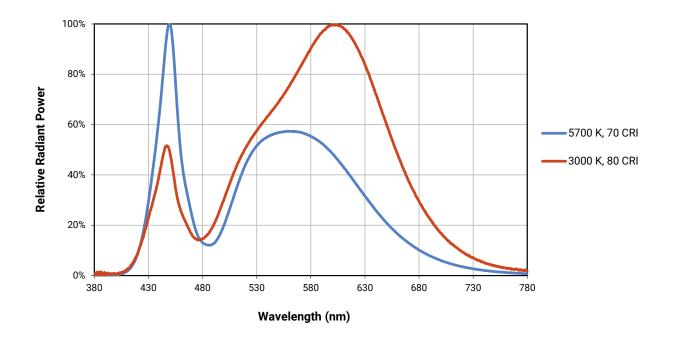
 Cree LED maintains a tolerance of ±7% on flux and power measurements, ±0.005 on chromaticity (CCx, CCy) measurements and a tolerance of ±2 on CRI. See the Measurements section (page 23).

• XLamp XP-L2 LED order codes specify only a minimum flux bin and not a maximum. Cree LED may ship reels in flux bins higher than the minimum specified by the order code without advance notice. Shipments will always adhere to the chromaticity bin restrictions specified by the order code.

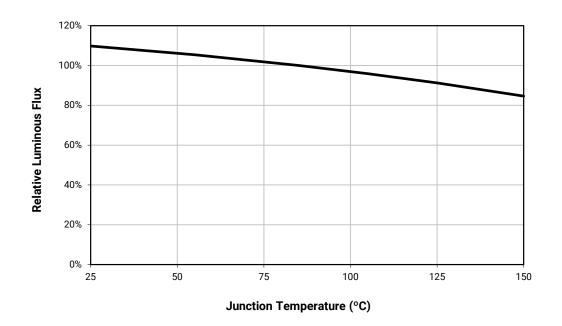
* Flux values @ 25 °C are calculated and for reference only.

TLCI refers to the European Broadcast Union's Television Lighting Consistency Index 2012, which aids broadcasters in assessing the colorimetric
quality of lighting in their production environment. Cree LED maintains a tolerance of ±2 on TLCI measurements. See the Measurements section (page
23).

RELATIVE SPECTRAL POWER DISTRIBUTION



RELATIVE FLUX VS. JUNCTION TEMPERATURE (I_F = 1050 mA)



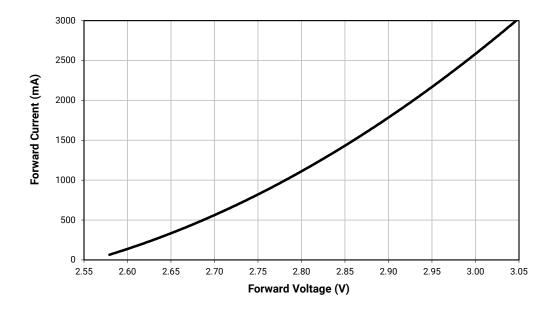
© 2016-2024 Cree LED. The information in this document is subject to change without notice. Cree®, the Cree logo, the Cree LED logo, XLamp®, EasyWhite® and SC5 Technology® are registered trademarks of Cree LED. UL® and the UL logo are registered trademarks of UL LLC. Other trademarks, product, and company names are the property of their respective owners and do not imply specific product and/or vendor endorsement, sponsorship or association.

CLD-DS149 REV 8 11

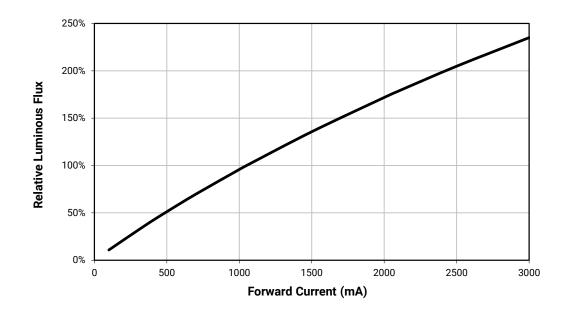




ELECTRICAL CHARACTERISTICS (T_J = 85 °C)

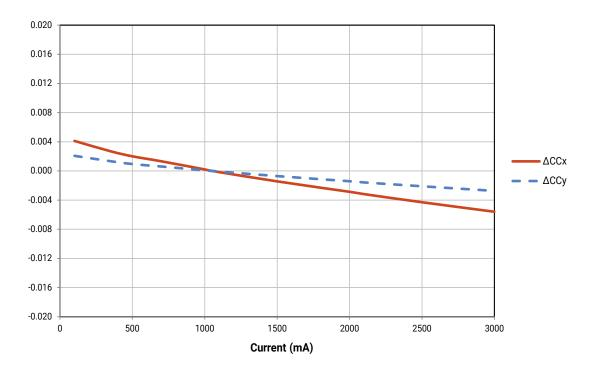


RELATIVE FLUX VS. CURRENT (T_J = 85 °C)

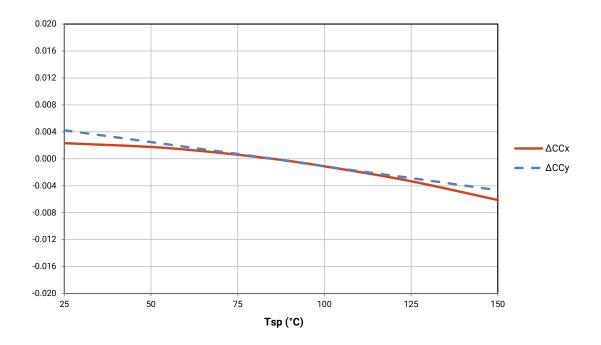




RELATIVE CHROMATICITY VS. CURRENT (WARM WHITE)



RELATIVE CHROMATICITY VS. TEMPERATURE (WARM WHITE)

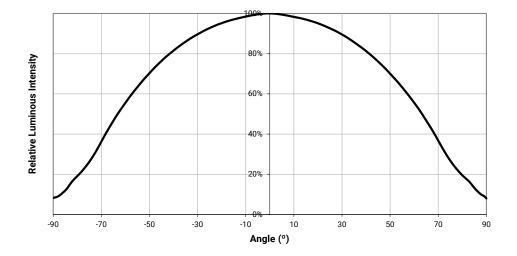


© 2016-2024 Cree LED. The information in this document is subject to change without notice. Cree[®], the Cree logo, the Cree LED logo, XLamp[®], EasyWhite[®] and SC5 Technology[®] are registered trademarks of Cree LED. UL[®] and the UL logo are registered trademarks of UL LLC. Other trademarks, product, and company names are the property of their respective owners and do not imply specific product and/or vendor endorsement, sponsorship or association.

CLD-DS149 REV 8 13

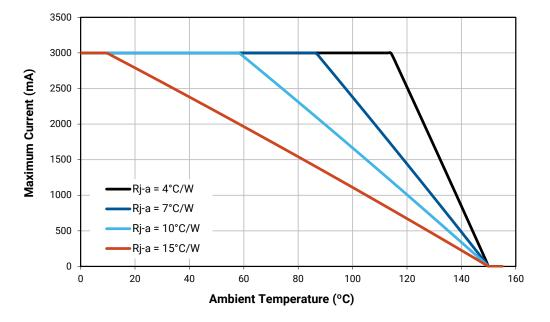


TYPICAL SPATIAL DISTRIBUTION



THERMAL DESIGN

The maximum forward current is determined by the thermal resistance between the LED junction and ambient. It is crucial for the end product to be designed in a manner that minimizes the thermal resistance from the solder point to ambient in order to optimize lamp life and optical characteristics.





PERFORMANCE GROUPS - LUMINOUS FLUX

XLamp XP-L2 LEDs are tested for luminous flux and placed into one of the following luminous-flux bins. The flux bins, with a 0 appended, are used in the Bin Code "Minimum luminous flux bin."

Luminous Flux Bin	Minimum Luminous Flux (Im) @ 1050 mA	Maximum Luminous Flux (Im) @ 1050 mA
T6	280	300
U2	300	320
U3	320	340
U4	340	360
U5	360	380
U6	380	400
V2	400	420
V3	420	440
V4	440	460
V5	460	480
V6	480	500
W2	500	520
W3	520	540
W4	540	560

PERFORMANCE GROUPS - CHROMATICITY

Region	x	у									
	0.2950	0.2970		0.2920	0.3060		0.2984	0.3133		0.2984	0.3133
0.4	0.2920	0.3060	0.5	0.2895	0.3135		0.2962	0.3220	05	0.3048	0.3207
AO	0.2984	0.3133	0B	0.2962	0.3220	0C	0.3028	0.3304	0D	0.3068	0.3113
	0.3009	0.3042		0.2984	0.3133		0.3048	0.3207		0.3009	0.3042
	0.2980	0.2880		0.2895	0.3135		0.2962	0.3220		0.3037	0.2937
OD	0.2950	0.2970	00	0.2870	0.3210	OT	0.2937	0.3312	011	0.3009	0.3042
OR	0.3009	0.3042	0S	0.2937	0.3312	OT	0.3005	0.3415	0U	0.3068	0.3113
	0.3037	0.2937		0.2962	0.3220		0.3028	0.3304		0.3093	0.2993
	0.3048	0.3207		0.3028	0.3304		0.3115	0.3391		0.3130	0.3290
1A	0.3130	0.3290	1B	0.3115	0.3391	1C	0.3205	0.3481	1D	0.3213	0.3373
IA	0.3144	0.3186	IB	0.3130	0.3290	TC IC	0.3213	0.3373	ID	0.3221	0.3261
	0.3068	0.3113		0.3048	0.3207		0.3130	0.3290		0.3144	0.3186
	0.3068	0.3113		0.3005	0.3415		0.3099	0.3509		0.3144	0.3186
1R	0.3144	0.3186	10	0.3099	0.3509	1T	0.3196	0.3602	10	0.3221	0.3261
IK	0.3161	0.3059	1S	0.3115	0.3391	11	0.3205	0.3481	TU	0.3231	0.3120
	0.3093	0.2993		0.3028	0.3304		0.3115	0.3391		0.3161	0.3059
	0.3215	0.3350		0.3207	0.3462		0.3290	0.3538		0.3290	0.3417
2A	0.3290	0.3417	0.0	0.3290	0.3538	2C	0.3376	0.3616	2D	0.3371	0.3490
ZA	0.3290	0.3300	2B	0.3290	0.3417		0.3371	0.3490	20	0.3366	0.3369
	0.3222	0.3243		0.3215	0.3350		0.3290	0.3417		0.3290	0.3300
	0.3222	0.3243		0.3196	0.3602		0.3290	0.3690		0.3290	0.3300
2R	0.3290	0.3300	2S	0.3290	0.3690	2Т	0.3381	0.3762	20	0.3366	0.3369
ZK	0.3290	0.3180	23	0.3290	0.3538	21	0.3376	0.3616	20	0.3361	0.3245
	0.3231	0.3120		0.3207	0.3462		0.3290	0.3538		0.3290	0.3180
	0.3371	0.3490		0.3376	0.3616		0.3463	0.3687		0.3451	0.3554
ЗA	0.3451	0.3554	3B	0.3463	0.3687	3C	0.3551	0.3760	3D	0.3533	0.3620
3A	0.3440	0.3427	30	0.3451	0.3554	30	0.3533	0.3620	3D	0.3515	0.3487
	0.3366	0.3369		0.3371	0.3490		0.3451	0.3554		0.3440	0.3427
	0.3530	0.3597		0.3548	0.3736		0.3641	0.3804		0.3615	0.3659
4.0	0.3615	0.3659	40	0.3641	0.3804	40	0.3736	0.3874	40	0.3702	0.3722
4A	0.3590	0.3521	4B	0.3615	0.3659	4C	0.3702	0.3722	4D	0.3670	0.3578
	0.3512	0.3465		0.3530	0.3597		0.3615	0.3659		0.3590	0.3521
	0.3702	0.3722		0.3736	0.3874		0.3870	0.3958		0.3825	0.3798
EA	0.3825	0.3798	50	0.387	0.3958	50	0.4006	0.4044	ED	0.3951	0.3876
5A	0.3783	0.3646	5B	0.3825	0.3798	5C	0.3951	0.3876	5D	0.3898	0.3716
	0.367	0.3578		0.3702	0.3722		0.3825	0.3798		0.3783	0.3646

PERFORMANCE GROUPS - CHROMATICITY - CONTINUED

Region	x	У									
	0.3941	0.3848		0.3996	0.4015		0.4146	0.4089		0.4080	0.3916
6A	0.4080	0.3916	6B	0.4146	0.4089	(0	0.4299	0.4165	6D	0.4221	0.3985
θA	0.4017	0.3752	OB	0.4080	0.3916	6C	0.4221	0.3985	U	0.4147	0.3814
	0.3889	0.3690		0.3941	0.3848		0.4080	0.3916		0.4017	0.3752
	0.4221	0.3985		0.4299	0.4165		0.4430	0.4212		0.4342	0.4028
7A	0.4342	0.4028	7B	0.4430	0.4212	7C	0.4562	0.4260	7D	0.4465	0.4071
7A	0.4260	0.3853	76	0.4342	0.4028		0.4465	0.4071		0.4373	0.3893
	0.4147	0.3814		0.4221	0.3985		0.4342	0.4028		0.4260	0.3853
	0.4465	0.4071		0.4562	0.4260		0.4687	0.4289		0.4582	0.4099
8A	0.4582	0.4099	8B	0.4687	0.4289	8C	0.4813	0.4319	8D	0.4700	0.4126
οA	0.4483	0.3918	оВ	0.4582	0.4099	00	0.4700	0.4126	80	0.4593	0.3944
	0.4373	0.3893		0.4465	0.4071		0.4582	0.4099		0.4483	0.3918

EasyW	/hite Color Ter	nperatures – :	2-Step
Bin Code	сст	x	у
		0.3777	0.3739
40H	4000 K	0.3797	0.3816
401	4000 K	0.3861	0.3855
		0.3838	0.3777
		0.4022	0.3858
35H	3500 K	0.4053	0.3942
300	3300 K	0.4125	0.3977
		0.4091	0.3891
		0.4287	0.3975
30H	3000 K	0.4328	0.4064
300	3000 K	0.4390	0.4086
		0.4347	0.3996
		0.4524	0.4048
27H	2700 K	0.4574	0.4140
2/П	2700 K	0.4633	0.4154
		0.4581	0.4062

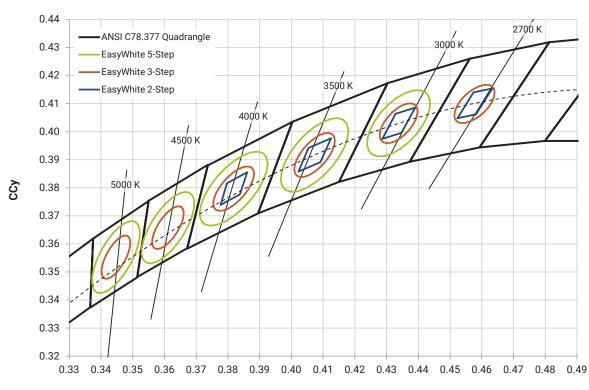


PERFORMANCE GROUPS - CHROMATICITY (CONTINUED)

	EasyWhite Color Temperatures – 3-Step Ellipse											
Bin Code	сст	Center	r Point	Major Axis	Minor Axis	Rotation Angle (°)						
Bill Coue		x	у	а	b							
50G	5000 K	0.3447	0.3553	0.00840	0.00312	65.0						
45G	4500 K	0.3611	0.3658	0.00852	0.00330	61.5						
40G	4000 K	0.3818	0.3797	0.00939	0.00402	53.7						
35G	3500 K	0.4073	0.3917	0.00927	0.00414	54.0						
30G	3000 K	0.4338	0.4030	0.00834	0.00408	53.2						
27G	2700 K	0.4577	0.4099	0.00834	0.00420	48.5						

	EasyWhite Color Temperatures – 5-Step Ellipse											
Bin Code	сст	Center	r Point	Major Axis	Minor Axis	Rotation Angle (°)						
Dill Coue		x	у	а	b							
50E	5000 K	0.3447	0.3553	0.01400	0.00520	65.0						
45E	4500 K	0.3611	0.3658	0.01420	0.00550	61.5						
40E	4000 K	0.3818	0.3797	0.01565	0.00670	53.7						
35E	3500 K	0.4073	0.3917	0.01545	0.00690	54.0						
30E	3000 K	0.4338	0.4030	0.01390	0.00680	53.2						

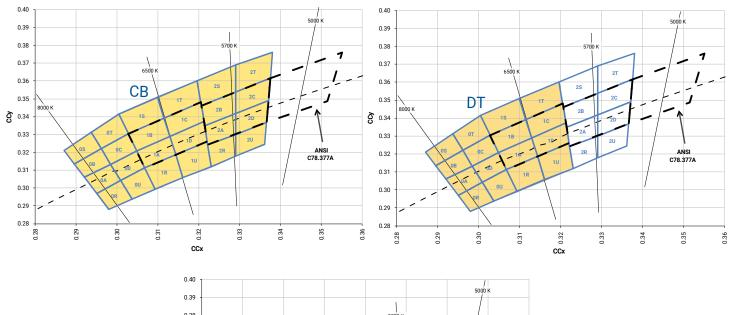
EASYWHITE® KITS PLOTTED ON ANSI STANDARD CHROMATICITY REGIONS

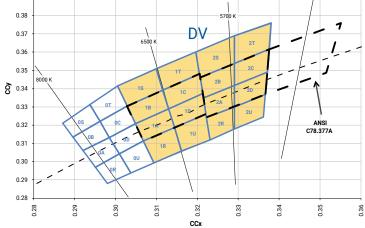


ССх

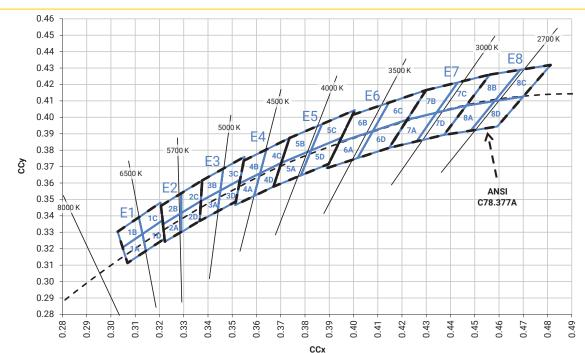


ANSI KITS PLOTTED ON ANSI STANDARD CHROMATICITY REGIONS









ANSI KITS PLOTTED ON ANSI STANDARD CHROMATICITY REGIONS - CONTINUED

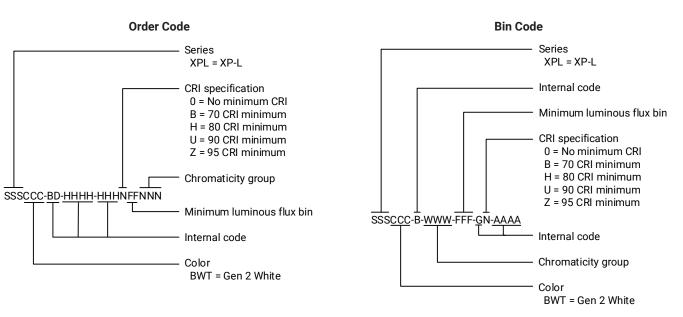
STANDARD CHROMATICITY KITS

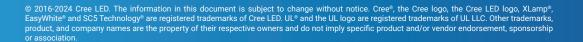
The following table provides the chromaticity bins associated with chromaticity kits.

Color	ССТ	Kit	Chromaticity Bins
	7000 K	DT	0A, 0B, 0C, 0D, 0R, 0S, 0T, 0U, 1A, 1B, 1C, 1D, 1R, 1S, 1T, 1U
	6500 K	СВ	0A, 0B, 0C, 0D, 0R, 0S, 0T, 0U, 1A, 1B, 1C, 1D, 1R, 1S, 1T, 1U, 2A, 2B, 2C, 2D, 2R, 2S, 2T, 2U
Cool White	6500 K	E1	1A, 1B, 1C, 1D
	5700 K	DV	1A, 1B, 1C, 1D, 1R, 1S, 1T, 1U, 2A, 2B, 2C, 2D, 2R, 2S, 2T, 2U
	5700 K	E2	2A, 2B, 2C, 2D
	5000 K	E3	3A, 3B, 3C, 3D
Neutral White	4500 K	E4	4A, 4B, 4C, 4D
	4000 K	E5	5A, 5B, 5C, 5D
	3500 K	E6	6A, 6B, 6C, 6D
Warm White	3000 K	E7	7A, 7B, 7C, 7D
	2700 K	E8	8A, 8B, 8C, 8D

BIN AND ORDER CODE FORMATS

XP-L2 bin codes and order codes are configured in the following manner:

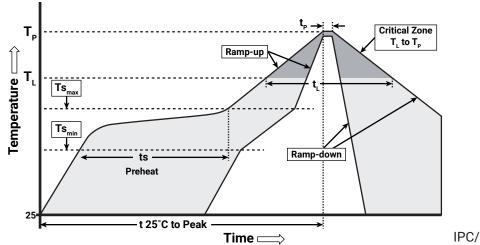




REFLOW SOLDERING CHARACTERISTICS

In testing, Cree LED has found XLamp XP-L2 LEDs to be compatible with JEDEC J-STD-020C, using the parameters listed below. As a general guideline, Cree LED recommends that users follow the recommended soldering profile provided by the manufacturer of the solder paste used, and therefore it is the lamp or luminaire manufacturer's responsibility to determine applicable soldering requirements.

Note that this general guideline may not apply to all PCB designs and configurations of reflow soldering equipment.



IPC/JEDEC	J-STD-020C
-----------	------------

Profile Feature	Lead-Free Solder
Average Ramp-Up Rate (Ts _{max} to Tp)	1.2 °C/second
Preheat: Temperature Min (Ts _{min})	120 °C
Preheat: Temperature Max (Ts _{max})	170 °C
Preheat: Time (Ts _{min} to Ts _{max})	65-150 seconds
Time Maintained Above: Temperature $(T_{\!_L})$	217 °C
Time Maintained Above: Time (t_L)	45-90 seconds
Peak/Classification Temperature (Tp)	235 - 245 °C
Time Within 5 °C of Actual Peak Temperature (tp)	20-40 seconds
Ramp-Down Rate	1 - 6 °C/second
Time 25 °C to Peak Temperature	4 minutes max.

Note: All temperatures refer to the topside of the package, measured on the package body surface.

NOTES

Measurements

The luminous flux, radiant power, chromaticity, forward voltage and CRI measurements in this document are binning specifications only and solely represent product measurements as of the date of shipment. These measurements will change over time based on a number of factors that are not within Cree LED's control and are not intended or provided as operational specifications for the products. Calculated values are provided for informational purposes only and are not intended or provided as specifications.

Pre-Release Qualification Testing

Please read the LED Reliability Overview for details of the qualification process Cree LED applies to ensure long-term reliability for XLamp LEDs and details of Cree LED's pre-release qualification testing for XLamp LEDs.

Lumen Maintenance

Cree LED now uses standardized IES LM-80-08 and TM-21-11 methods for collecting long-term data and extrapolating LED lumen maintenance. For information on the specific LM-80 data sets available for this LED, refer to the public LM-80 results document.

Please read the Long-Term Lumen Maintenance application note for more details on Cree LED's lumen maintenance testing and forecasting. Please read the Thermal Management application note for details on how thermal design, ambient temperature, and drive current affect the LED junction temperature.

Moisture Sensitivity

Cree LED recommends keeping XLamp LEDs in the provided, resealable moisture-barrier packaging (MBP) until immediately prior to soldering. Unopened MBPs that contain XLamp LEDs do not need special storage for moisture sensitivity.

Once the MBP is opened, XLamp XP-L2 LEDs may be stored as MSL 1 per JEDEC J-STD-033, meaning they have unlimited floor life in conditions of \leq 30 °C/85% relative humidity (RH). Regardless of the storage condition, Cree LED recommends sealing any unsoldered LEDs in the original MBP.

RoHS Compliance

The levels of RoHS restricted materials in this product are below the maximum concentration values (also referred to as the threshold limits) permitted for such substances, or are used in an exempted application, in accordance with EU Directive 2011/65/EC (RoHS2), as implemented January 2, 2013. RoHS Declarations for this product can be obtained from your Cree LED representative or from the Product Ecology section of the Cree LED website.

REACH Compliance

REACH substances of very high concern (SVHCs) information is available for this product. Since the European Chemical Agency (ECHA) has published notice of their intent to frequently revise the SVHC listing for the foreseeable future, please contact a Cree LED representative to insure you get the most up-to-date REACH Declaration. REACH banned substance information (REACH Article 67) is also available upon request.

NOTES - CONTINUED

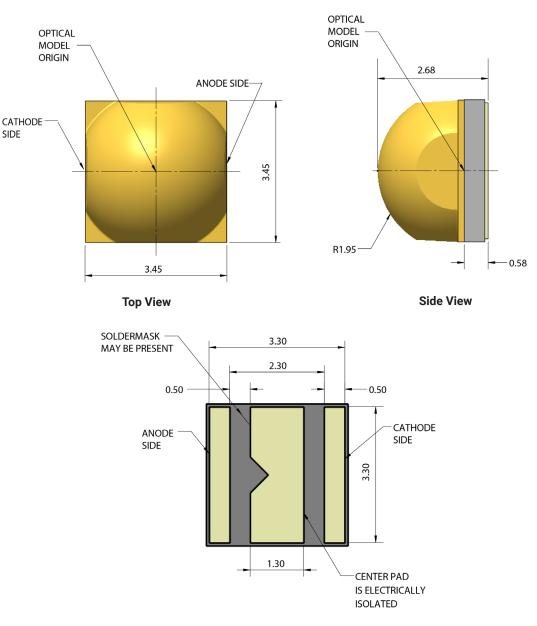
UL® Recognized Component

This product meets the requirements to be considered a UL Recognized Component with Level 4 enclosure consideration. The LED package or a portion thereof has been investigated as a fire and electrical enclosure per ANSI/UL 8750.

Vision Advisory

WARNING: Do not look at an exposed lamp in operation. Eye injury can result. For more information about LEDs and eye safety, please refer to the LED Eye Safety application note.

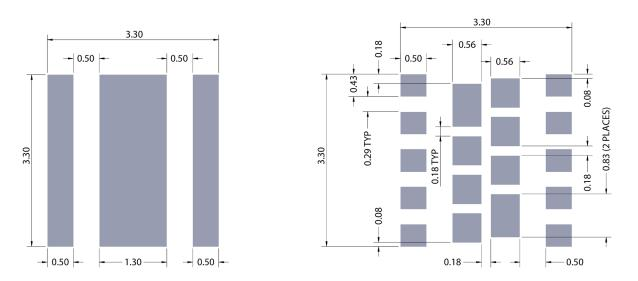
MECHANICAL DIMENSIONS



All measurements are ±.13 mm unless otherwise indicated.

Bottom View

MECHANICAL DIMENSIONS - CONTINUED



Recommended PCB Footprint

Recommended Stencil Openings*

Notes:

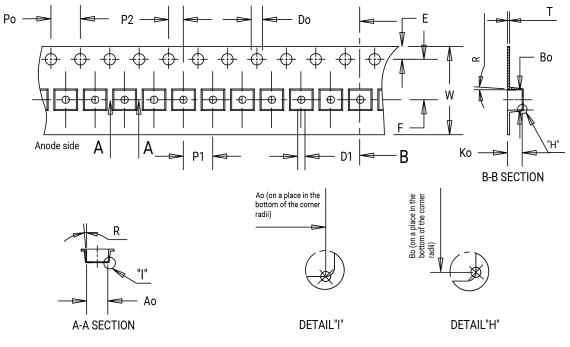
- · Cree LED recommends using thermal pad kickouts to maximize component thermal performance.
- · Cree LED recommends using white solder mask material to minimize system optical loss.
- * This stencil has been tested and optimized for the avoidance of voiding when using ALPHA® LUMET® P30 Maxrel solder paste. For other solder pastes, a "window pane" design for the thermal pad stencil may result in a lower voiding percentage. Contact your local Cree LED Field Applications Engineer for consultation regarding your specific application.



TAPE AND REEL

All Cree LED carrier tapes conform to EIA-481D, Automated Component Handling Systems Standard. Except as noted, all dimensions in mm.

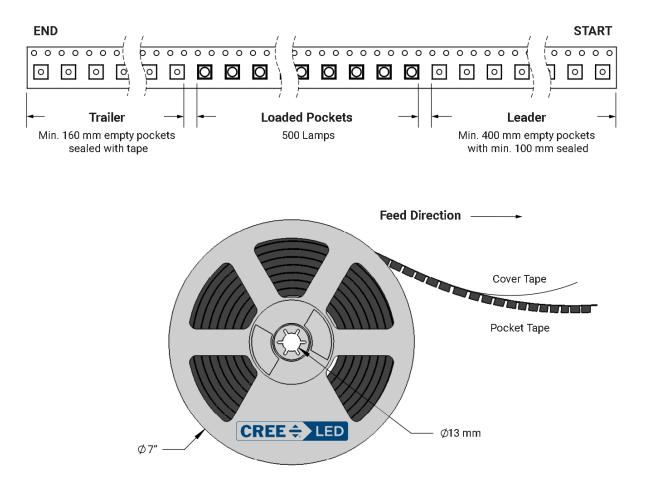
All measurements are ±0.15 mm unless otherwise indicated.



Item	Ao	Во	Ko	Po	P1	P2	Т	E	F	Do	D1	W	R
Dim.	3.75	3.75	2.90	4.00	8.00	2.00	0.30	1.75	5.50	1.50	1.50	12.00	3°

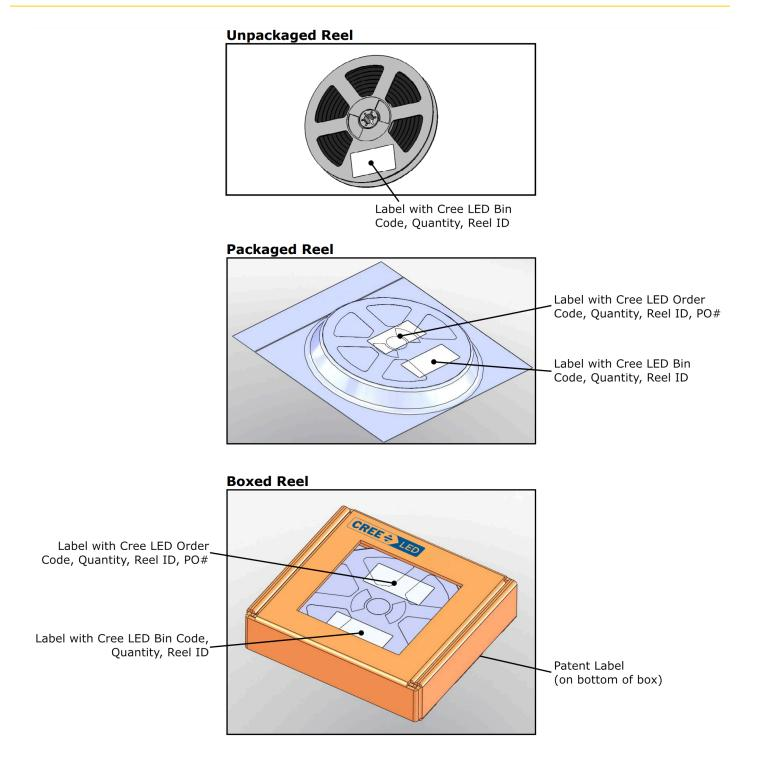


TAPE AND REEL - CONTINUED





PACKAGING



APPENDIX - ORDER CODES NOT FOR NEW DESIGNS

The following order codes are active and valid order codes, but higher performance options are also available. Please see page 3 - page 4 for order codes of XLamp XP-L2 LEDs that could serve as alternatives for the order codes set forth below.

Nominal CCT	CRI		Minimum Luminous Flux @1050 mA		2-Step			3-Step		5-Step		
001	Min	Тур	Flux Bin	Flux (lm) @ 85 °C	Group	Order Code	Group	Order Code	Group	Order Code		
5000 K	70		V5	460					50E	XPLBWT-00-0000- 000BV550E		
5000 K	80		V3	420			50G	XPLBWT-00-0000- 000HV350G				
	70		V5	460					45E	XPLBWT-00-0000- 000BV545E		
4500 K	80		V3	420			45G	XPLBWT-00-0000- 000HV345G				
	90		U5	360			45G	XPLBWT-00-0000- 000UU545G				
	70		V5	460					40E	XPLBWT-00-0000- 000BV540E		
4000 K	80		V3	420			40G	XPLBWT-00-0000- 000HV340G				
4000 K	80		V2	400			40G	XPLBWT-00-0000- 000HV240G				
	90		U5	360	40H	XPLBWT-00-0000- 000UU540H	40G	XPLBWT-00-0000- 000UU540G				
	70	70	V4	440					35E	XPLBWT-00-0000- 000BV435E		
	70		V3	420					SSE	XPLBWT-00-0000- 000BV335E		
			V3	420				XPLBWT-00-0000- 000HV335G				
3500 K	80		V2	400			35G	XPLBWT-00-0000- 000HV235G				
			U6	380				XPLBWT-00-0000- 000HU635G				
	00		U4	340	254	XPLBWT-00-0000- 000UU435H	250	XPLBWT-00-0000- 000UU435G				
	90	90 35H U3 320 XPLBWT-00-0000- 000UU335H		306	35G XPLBWT-00-0000- 000UU335G							

XP-L2 EasyWhite, T₁ = 85 °C

Notes

- Cree LED maintains a tolerance of ±7% on flux and power measurements, ±0.005 on chromaticity (CCx, CCy) measurements and a tolerance of ±2 on CRI measurements. See the Measurements section (page 23).
- XLamp XP-L2 LED order codes specify only a minimum flux bin and not a maximum. Cree LED may ship reels in flux bins higher than the minimum specified by the order code without advance notice. Shipments will always adhere to the chromaticity bin restrictions specified by the order code.



Nominal CCT	CRI		Minimum Luminous Flux @1050 mA		2-Step			3-Step	5-Step		
	Min	Тур	Flux Bin	Flux (lm) @ 85 °C	Group	Order Code	Group	Order Code	Group	Order Code	
	70		V4	440					30E	XPLBWT-00-0000- 000BV430E	
	70		V3	420					JUE	XPLBWT-00-0000- 000BV330E	
3000 K	80		V2	400			30G	XPLBWT-00-0000- 000HV230G			
3000 K	3000 K 80		U6	380			30G	XPLBWT-00-0000- 000HU630G			
			U3	320	30H	XPLBWT-00-0000- 000UU330H		XPLBWT-00-0000- 000UU330G			
	90	/	U2	300	30H	XPLBWT-00-0000- 000UU230H	30G	XPLBWT-00-0000- 000UU230G			
	80		U6	380			27G	XPLBWT-00-0000- 000HU627G			
0700 K	80		U5	360			276	XPLBWT-00-0000- 000HU527G			
2700 K	2700 K	90	U2	300	27H	XPLBWT-00-0000- 000UU227H	27G	XPLBWT-00-0000- 000UU227G			
	90		T6	280	2/П	XPLBWT-00-0000- 000UT627H	276	XPLBWT-00-0000- 000UT627G			

Notes

- Cree LED maintains a tolerance of ±7% on flux and power measurements, ±0.005 on chromaticity (CCx, CCy) measurements and a tolerance of ±2 on CRI measurements. See the Measurements section (page 23).
- XLamp XP-L2 LED order codes specify only a minimum flux bin and not a maximum. Cree LED may ship reels in flux bins higher than the minimum specified by the order code without advance notice. Shipments will always adhere to the chromaticity bin restrictions specified by the order code.

The following order codes are active and valid order codes, but higher performance options are also available. Please see page 6 - page 8 for order codes of XLamp XP-L2 LEDs that could serve as alternatives for the order codes set forth below.

XP-L2 ANSI, T₁ = 85 °C

Chron	naticity	Minimum Luminous Flux (lm) @ 1050 mA			Order	Codes	
Kit	сст	Flux Bin	Flux (lm) @ 85 °C	No Minimum CRI	70 CRI Minimum	80 CRI Minimum	90 CRI Minimum
		V5	460	XPLBWT-00-0000- 0000V50DT	XPLBWT-00-0000- 000BV50DT		
DT	7000 K	V4	440	XPLBWT-00-0000- 0000V40DT	XPLBWT-00-0000- 000BV40DT		
DT	7000 K	V3	420			XPLBWT-00-0000- 000HV30DT	
		V2	400			XPLBWT-00-0000- 000HV20DT	
		V6	480	XPLBWT-00-0000- 0000V60CB			
		V5	460	XPLBWT-00-0000- 0000V50CB	XPLBWT-00-0000- 000BV50CB		
		V4	440	XPLBWT-00-0000- 0000V40CB	XPLBWT-00-0000- 000BV40CB		
СВ	6500 K	V3	420			XPLBWT-00-0000- 000HV30CB	
		V2	400			XPLBWT-00-0000- 000HV20CB	
		U6	380				XPLBWT-00-0000- 000UU60CB
		U5	360				XPLBWT-00-0000- 000UU50CB
		V6	480	XPLBWT-00-0000- 0000V60E1			
		V5	460	XPLBWT-00-0000- 0000V50E1	XPLBWT-00-0000- 000BV50E1		
E1	E1 6500 K	V4	440	XPLBWT-00-0000- 0000V40E1	XPLBWT-00-0000- 000BV40E1		
		V3	420			XPLBWT-00-0000- 000HV30E1	
		V2	400			XPLBWT-00-0000- 000HV20E1	

Notes

- Cree LED maintains a tolerance of ±7% on flux and power measurements, ±0.005 on chromaticity (CCx, CCy) measurements and a tolerance of ±2 on CRI measurements. See the Measurements section (page 23).
- XLamp XP-L2 LED order codes specify only a minimum flux bin and not a maximum. Cree LED may ship reels in flux bins higher than the minimum specified by the order code without advance notice. Shipments will always adhere to the chromaticity bin restrictions specified by the order code.

Chrom	aticity		Luminous @ 1050 mA		Order	Codes	
Kit	сст	Flux Bin	Flux (lm) @ 85 °C	No Minimum CRI	70 CRI Minimum	80 CRI Minimum	90 CRI Minimum
		V6	480	XPLBWT-00-0000- 0000V60DV			
		V5	460	XPLBWT-00-0000- 0000V50DV	XPLBWT-00-0000- 000BV50DV		
		V4	440	XPLBWT-00-0000- 0000V40DV	XPLBWT-00-0000- 000BV40DV		
DV	5700 K	V3	420			XPLBWT-00-0000- 000HV30DV	
		V2	400			XPLBWT-00-0000- 000HV20DV	
		U6	380				XPLBWT-00-0000- 000UU60DV
		U5	360				XPLBWT-00-0000- 000UU50DV
		V6	480	XPLBWT-00-0000- 0000V60E2			
E2	5700 K	V5	460	XPLBWT-00-0000- 0000V50E2	XPLBWT-00-0000- 000BV50E2		
		V4	440				
		V3	420			XPLBWT-00-0000- 000HV30E2	

Chron	Chromaticity		Luminous @ 1050 mA	Order Codes			
Kit	ССТ	Flux Bin	Flux (lm) @ 85 °C	70 CRI Minimum	80 CRI Minimum	90 CRI Minimum	
	5000 K	V5	460	XPLBWT-00-0000-000BV50E3			
E3		V4	440				
		V3	420		XPLBWT-00-0000-000HV30E3		
	4500 K	V5	460	XPLBWT-00-0000-000BV50E4			
		V4	440				
E4		V3	420		XPLBWT-00-0000-000HV30E4		
E4		V2	400				
		U6	380				
		U5	360			XPLBWT-00-0000-000UU50E4	
	4000 K	V5	460	XPLBWT-00-0000-000BV50E5			
		V4	440	XPLBWT-00-0000-000BV40E5			
E5		V3	420		XPLBWT-00-0000-000HV30E5		
25		V2	400		XPLBWT-00-0000-000HV20E5		
		U6	380				
		U5	360			XPLBWT-00-0000-000UU50E5	

Notes

٠

.

- Cree LED maintains a tolerance of \pm 7% on flux and power measurements, \pm 0.005 on chromaticity (CCx, CCy) measurements and a tolerance of \pm 2 on CRI measurements. See the Measurements section (page 23).
- XLamp XP-L2 LED order codes specify only a minimum flux bin and not a maximum. Cree LED may ship reels in flux bins higher than the minimum specified by the order code without advance notice. Shipments will always adhere to the chromaticity bin restrictions specified by the order code.



Chromaticity		Minimum Luminous Flux (Im) @ 1050 mA		Order Codes			
Kit	сст	Flux Bin	Flux (lm) @ 85 °C	70 CRI Minimum	80 CRI Minimum	90 CRI Minimum	
E6	3500 K	V4	440	XPLBWT-00-0000-000BV40E6			
		V3	420	XPLBWT-00-0000-000BV30E6	XPLBWT-00-0000-000HV30E6		
		V2	400		XPLBWT-00-0000-000HV20E6		
		U6	380		XPLBWT-00-0000-000HU60E6		
		U5	360				
		U4	340			XPLBWT-00-0000-000UU40E6	
		U3	320			XPLBWT-00-0000-000UU30E6	
	3000 K	V4	440	XPLBWT-00-0000-000BV40E7			
		V3	420	XPLBWT-00-0000-000BV30E7			
		V2	400		XPLBWT-00-0000-000HV20E7		
E7		U6	380		XPLBWT-00-0000-000HU60E7		
		U5	360				
		U4	340				
		U3	320			XPLBWT-00-0000-000UU30E7	
	2700 K	U6	380		XPLBWT-00-0000-000HU60E8		
		U5	360		XPLBWT-00-0000-000HU50E8		
E8		U4	340				
Εð		U3	320				
		U2	300			XPLBWT-00-0000-000UU20E8	
		Т6	280			XPLBWT-00-0000-000UT60E8	

Notes

- Cree LED maintains a tolerance of ±7% on flux and power measurements, ±0.005 on chromaticity (CCx, CCy) measurements and a tolerance of ±2 on CRI measurements. See the Measurements section (page 23).
- XLamp XP-L2 LED order codes specify only a minimum flux bin and not a maximum. Cree LED may ship reels in flux bins higher than the minimum specified by the order code without advance notice. Shipments will always adhere to the chromaticity bin restrictions specified by the order code.