

XLamp® CXB1830 LED



PRODUCT DESCRIPTION

The XLamp® CXB1830 LED Array is a • member of the second generation of the . CXA family that delivers up to 30% higher efficacy and up to 20% higher lumens than • the first generation in the same LES. The higher performance second generation · CXA LED Arrays provide a drop-in . performance upgrade to existing CXA LED . designs to shorten product development . time. In addition, the CXB LEDs also . allow lighting manufacturers to achieve the same or better performance with a . smaller LES, enabling a smaller, more . impactful luminaire. Available in 2-step, . 3-step and 5-step EasyWhite® bins and . 2-step and 3-step Premium Color bins, the • CXB1830 LED delivers high lumen output and high efficacy in a single, easy-to-use package that eliminates the need for reflow soldering.

The CX Family LED Design Guide provides basic information on the requirements to use the CXB1830 LED successfully in luminaire designs.

FEATURES

- · 14-mm optical source
- Optical design consistent with CXA1830 LEDs
- Available in 70-, 80-, 90- and 95-minimum CRI options
- EasyWhite® 2-, 3- and 5-step binning
- Premium Color 2- and 3-step binning
- Forward voltage option: 36-V class
- 85 °C binning and characterization
- Extremely uniform color over viewing angle
- · Top-side solder connections
- · Thermocouple attach point
- NEMA SSL-3 2011 standard flux bins
- RoHS and REACH compliant
- UL® recognized component (E349212)

TABLE OF CONTENTS

Characteristics2
Operating Limits2
Flux Characteristics, EasyWhite® Order
Codes and Bins 3
Flux Characteristics, Premium Color Order
Codes and Bins 6
Relative Spectral Power Distribution,
EasyWhite® 7
Relative Spectral Power Distribution,
Premium Color7
Electrical Characteristics 8
Relative Luminous Flux9
Typical Spatial Distribution10
Performance Groups - Brightness 10
EasyWhite® Performance Groups -
Chromaticity11
Premium Color Performance Groups -
Chromaticity12
EasyWhite® Bins Plotted on the 1931 CIE
Color Space13
Premium Color Bins Plotted on the 1931
CIE Color Space14
Bin and Order Code Formats16
Mechanical Dimensions16
Thermal Design
Notes
Packaging19



Cree LED / 4001 E. Hwy. 54, Suite 2000 / Durham, NC 27709 USA / +1.919.313.5330 / www.cree-led.com



CHARACTERISTICS

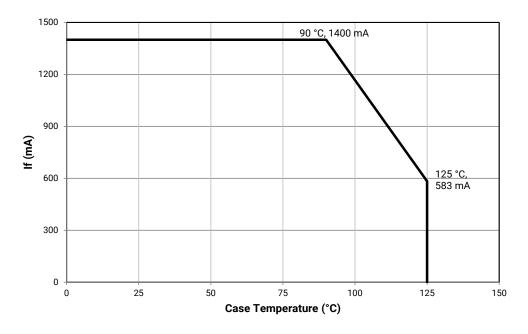
Characteristics	Unit	Minimum	Typical	Maximum
Viewing angle (FWHM)	degrees		115	
ESD withstand voltage (HBM per Mil-Std-883D)	V			8000
DC forward current	mA			1400*
Reverse current	mA			0.1
Forward voltage (@ 800 mA, 85 °C)	V		35	38

^{*} Refer to the Operating Limits section.

OPERATING LIMITS

The maximum current rating of the CXB1830 depends on the case temperature (Tc) when the LED has reached thermal equilibrium under steady-state operation. The graph shown below assumes that the system design employs good thermal management (thermal interface material and heat sink) and may vary when poor thermal management is employed. Please refer to the Mechanical Dimensions section on page 16 for the location of the Tc measurement point.

Another important factor in good thermal management is the temperature of the Light Emitting Surface (LES). Cree LED recommends a maximum LES temperature of 135 °C to ensure optimal LED lifetime. Please refer to the Thermal Design section on page 17 for more information on LES temperature measurement.





FLUX CHARACTERISTICS, EASYWHITE $^{\circ}$ ORDER CODES AND BINS (I $_{\rm F}$ = 800 mA, T $_{\rm J}$ = 85 °C)

The following table provides order codes for XLamp CXB1830 LEDs. For a complete description of the order code nomenclature, please see the Bin and Order Code Formats section (page 16).

	CF	RI*	Minir	num Lumin	ous Flux		2-Step		3-Step	5-Step	
Nominal CCT	Min	Тур	Group	Flux (lm) @ 85 °C	Flux (lm) @ 25 °C**	Group	Order Code	Group	Order Code	Group	Order Code
			U4	3955	4332						CXB1830-0000- 000N0BU465E
	70		V2	4230	4633					65E	CXB1830-0000- 000N0BV265E
6500 K	6500 K		V4	4545	4978						CXB1830-0000- 000N0BV465E
	80		U4	3955	4332					65E	CXB1830-0000- 000N0HU465E
	80		V2	4230	4633					DOE	CXB1830-0000- 000N0HV265E
			U4	3955	4332						CXB1830-0000- 000N0BU457E
	70		V2	4230	4633					57E	CXB1830-0000- 000N0BV257E
5700 K			V4	4545	4978						CXB1830-0000- 000N0BV457E
	80		U4	3955	4332					57E	CXB1830-0000- 000N0HU457E
	00		V2	4230	4633					3/E	CXB1830-0000- 000N0HV257E
			U4	3955	4332						CXB1830-0000- 000N0BU450E
	70		V2	4230	4633					50E	CXB1830-0000- 000N0BV250E
			V4	4545	4978						CXB1830-0000- 000N0BV450E
5000 K	90		U4	3955	4332			50G	CXB1830-0000- 000N0HU450G	50E	CXB1830-0000- 000N0HU450E
3000 K	< 80		V2	4230	4633			300	CXB1830-0000- 000N0HV250G	SUE	CXB1830-0000- 000N0HV250E
			T4	3440	3768				CXB1830-0000- 000N0UT450G		
	90	92	U2	3680	4031			50G	CXB1830-0000- 000N0UU250G		
			U4	3955	4332				CXB1830-0000- 000N0UU450G		

- Cree LED maintains a tolerance of ±7% on flux and power measurements, ±0.005 on chromaticity (CCx, CCy) measurements and a tolerance of ±2 on CRI measurements. See the Measurements section (page 18).
- CXB1830 LED order codes specify only a minimum flux bin and not a maximum. Cree LED may ship reels in flux bins higher than the minimum specified by the order code without advance notice. Shipments will always adhere to the chromaticity bin restrictions specified by the order code.
- * For 80 CRI minimum LEDs, CRI R9 minimum is 0 with a ±2 tolerance. For 90 CRI minimum LEDs, CRI R9 typical is 60.
- ** Flux values @ 25 °C are calculated and for reference only.



FLUX CHARACTERISTICS, EASYWHITE $^{\circ}$ ORDER CODES AND BINS (I $_{\rm F}$ = 800 mA, T $_{\rm J}$ = 85 °C) - CONTINUED

	CF	RI*	Minin	num Lumin	ous Flux		2-Step		3-Step		5-Step
Nominal CCT	Min	Тур	Group	Flux (lm) @ 85 °C	Flux (lm) @ 25 °C**	Group	Order Code	Group	Order Code	Group	Order Code
			U4	3955	4332						CXB1830-0000- 000N0BU440E
	70		V2	4230	4633					40E	CXB1830-0000- 000N0BV240E
			V4	4545	4978						CXB1830-0000- 000N0BV440E
			U2	3680	4031		CXB1830-0000- 000N0HU240H		CXB1830-0000- 000N0HU240G		
4000 K	80		U4	3955	4332	40H	CXB1830-0000- 000N0HU440H	40G	CXB1830-0000- 000N0HU440G		
			V2	4230	4633		CXB1830-0000- 000N0HV240H		CXB1830-0000- 000N0HV240G		
			T2	3200	3505		CXB1830-0000- 000N0UT240H		CXB1830-0000- 000N0UT240G		
	90	92	T4	3440	3768	40H	CXB1830-0000- 000N0UT440H	40G	CXB1830-0000- 000N0UT440G		
			U2	3680	4031		CXB1830-0000- 000N0UU240H		CXB1830-0000- 000N0UU240G		
			U2	3680	4031		CXB1830-0000- 000N0HU235H		CXB1830-0000- 000N0HU235G		
	80		U4	3955	4332	35H	CXB1830-0000- 000N0HU435H	35G	CXB1830-0000- 000N0HU435G		
			V2	4230	4633		CXB1830-0000- 000N0HV235H		CXB1830-0000- 000N0HV235G		
3500 K			S4	2990	3275		CXB1830-0000- 000N0US435H		CXB1830-0000- 000N0US435G		
	90	92	T2	3200	3505	35H	CXB1830-0000- 000N0UT235H	35G	CXB1830-0000- 000N0UT235G		
	90	92	T4	3440	3768	3311	CXB1830-0000- 000N0UT435H	330	CXB1830-0000- 000N0UT435G		
			U2	3680	4031		CXB1830-0000- 000N0UU235H		CXB1830-0000- 000N0UU235G		
	80		U2	3680	4031	30H	CXB1830-0000- 000N0HU230H	30G	CXB1830-0000- 000N0HU230G		
	80		U4	3955	4332	3011	CXB1830-0000- 000N0HU430H	300	CXB1830-0000- 000N0HU430G		
3000 K			S4	2990	3275		CXB1830-0000- 000N0US430H		CXB1830-0000- 000N0US430G		
	90	92	T2	3200	3505	30H	CXB1830-0000- 000N0UT230H	30G	CXB1830-0000- 000N0UT230G		
			T4	3440	3768		CXB1830-0000- 000N0UT430H		CXB1830-0000- 000N0UT430G		

- Cree LED maintains a tolerance of ±7% on flux and power measurements, ±0.005 on chromaticity (CCx, CCy) measurements and a tolerance of ±2 on CRI measurements. See the Measurements section (page 18).
- CXB1830 LED order codes specify only a minimum flux bin and not a maximum. Cree LED may ship reels in flux bins higher than the minimum specified by the order code without advance notice. Shipments will always adhere to the chromaticity bin restrictions specified by the order code.
- * For 80 CRI minimum LEDs, CRI R9 minimum is 0 with a ±2 tolerance. For 90 CRI minimum LEDs, CRI R9 typical is 60.
- ** Flux values @ 25 °C are calculated and for reference only.



FLUX CHARACTERISTICS, EASYWHITE $^{\circ}$ ORDER CODES AND BINS (I $_{\rm F}$ = 800 mA, T $_{\rm J}$ = 85 °C) - CONTINUED

	CRI*		Minimum Luminous Flux				2-Step		3-Step		5-Step	
Nominal CCT	Min	Тур	Group	Flux (lm) @ 85 °C	Flux (lm) @ 25 °C**	Group	Order Code	Group	Order Code	Group	Order Code	
			T4	3440	3768		CXB1830-0000- 000N0HT427H		CXB1830-0000- 000N0HT427G			
	80		U2	3680	4031	27H	CXB1830-0000- 000N0HU227H	27G	CXB1830-0000- 000N0HU227G			
2700 K			U4	3955	4332		CXB1830-0000- 000N0HU427H		CXB1830-0000- 000N0HU427G			
2700 K			S2	2780	3045		CXB1830-0000- 000N0US227H		CXB1830-0000- 000N0US227G			
	90	92	92	S4	2990	3275	27H	CXB1830-0000- 000N0US427H	27G	CXB1830-0000- 000N0US427G		
			T2	3200	3505		CXB1830-0000- 000N0UT227H		CXB1830-0000- 000N0UT227G			
2200 K	80		T2	3200	3505			22G	CXB1830-0000- 000N0HT222G			

- Cree LED maintains a tolerance of ±7% on flux and power measurements, ±0.005 on chromaticity (CCx, CCy) measurements and a tolerance of ±2 on CRI measurements. See the Measurements section (page 18).
- CXB1830 LED order codes specify only a minimum flux bin and not a maximum. Cree LED may ship reels in flux bins higher than the minimum specified by the order code without advance notice. Shipments will always adhere to the chromaticity bin restrictions specified by the order code.
- * For 80 CRI minimum LEDs, CRI R9 minimum is 0 with a ±2 tolerance. For 90 CRI minimum LEDs, CRI R9 typical is 60.
- ** Flux values @ 25 °C are calculated and for reference only.



FLUX CHARACTERISTICS, PREMIUM COLOR ORDER CODES AND BINS ($I_F = 800 \text{ mA}$, $T_J = 85 ^{\circ}\text{C}$)

Fidelity

	CRI*		Minir	num Lumin	ous Flux	Typical	2-Step		
Nominal CCT	Min	Тур	Group	Flux (lm) @ 85 °C	Flux (lm) @ 25 °C**	Luminous Flux (lm) @ 85 °C	Group	Order Code	
4000 K	95	98	S4	2990	3275	3346	L5A CXB1830-0000-000N0ZS4L5A		
3500 K	95	98	S4	2990	3275	3222	35H	CXB1830-0000-000N0ZS435H	
3000 K	95	98	S2	2780	3045	3098	30H	CXB1830-0000-000N0ZS230H	
2700 K	95	98	S2	2780	3045	2923	27H	CXB1830-0000-000N0ZS227H	

Specialty

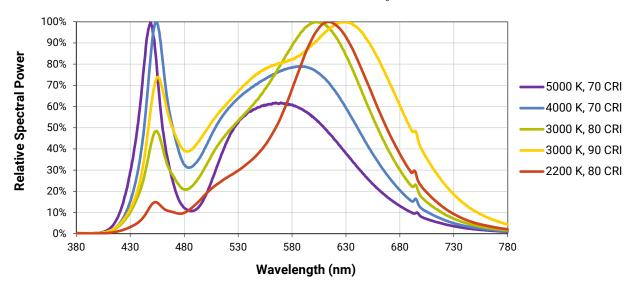
	С	RI	Minir	num Lumin	ous Flux	Typical		2-Step		3-Step				
Nominal CCT	Min	Тур	Group	Flux (lm) @ 85 °C	Flux (lm) @ 25 °C**	Luminous Flux (lm) @ 85 °C	Group	Order Code	Group	Order Code	Group	Order Code		
2100 1/	90	00	S4	2990	3275	0.571			210	CXB1830-0000- 000N0US431Q				
3100 K	90	92	T2	3200	3505	3571			31Q	CXB1830-0000- 000N0UT231Q				
	80		U2	3680	4031	4152	L7B	CXB1830-0000- 000N0HU2L7B						
			S2	2780	3030						CXB1830-0000- 000N0US230U			
3000 K	90	92	S4	2990	3275	3571			30Q	CXB1830-0000- 000N0US430Q	30U	CXB1830-0000- 000N0US430U		
			T2	3200	3505					CXB1830-0000- 000N0UT230Q		CXB1830-0000- 000N0UT230U		
	95	98	R4	2600	2848	3098	L7C	CXB1830-0000- 000N0ZR4L7C						

- Cree LED maintains a tolerance of ±7% on flux and power measurements, ±0.005 on chromaticity (CCx, CCy) measurements and a tolerance of ±2 on CRI measurements. See the Measurements section (page 18).
- CXB1830 LED order codes specify only a minimum flux bin and not a maximum. Cree LED may ship reels in flux bins higher than the minimum specified by the order code without advance notice. Shipments will always adhere to the chromaticity bin restrictions specified by the order code.
- * For 80 CRI minimum LEDs, CRI R9 minimum is 0 with a ±2 tolerance. For 90 CRI minimum LEDs, CRI R9 typical is 60.
- ** Flux values @ 25 °C are calculated and for reference only.



RELATIVE SPECTRAL POWER DISTRIBUTION, EASYWHITE®

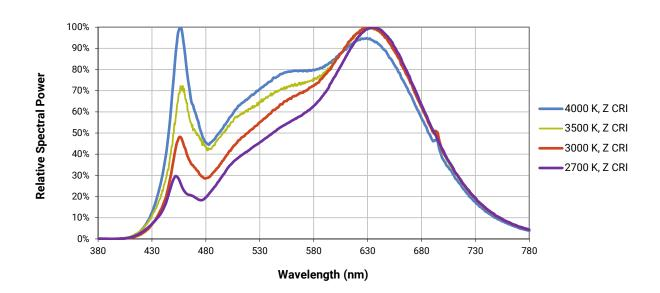
The following graph is the result of a series of pulsed measurements at 800 mA and T₁ = 85 °C.



RELATIVE SPECTRAL POWER DISTRIBUTION, PREMIUM COLOR

The following graphs are the result of a series of pulsed measurements at 800 mA and T_J = 85 °C.

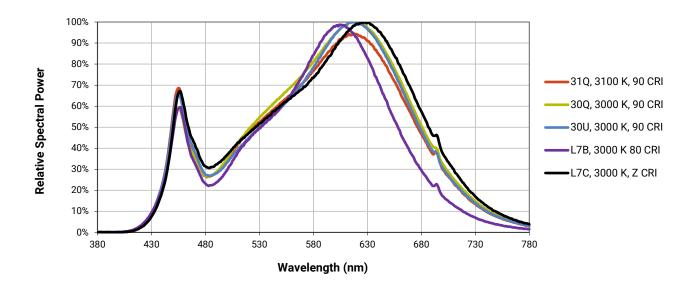
Fidelity





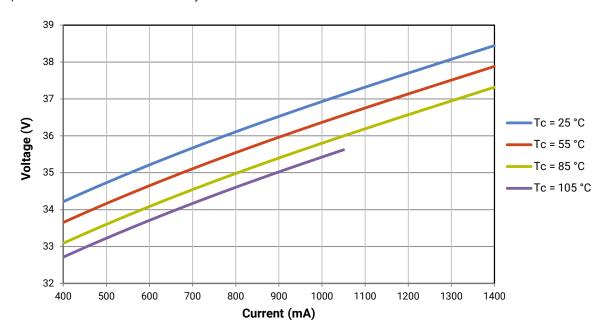
RELATIVE SPECTRAL POWER DISTRIBUTION, PREMIUM COLOR - CONTINUED

Specialty



ELECTRICAL CHARACTERISTICS

The following graph is the result of a series of steady-state measurements.

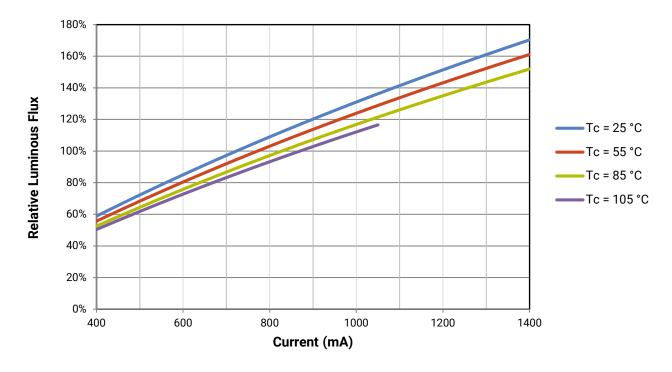




RELATIVE LUMINOUS FLUX

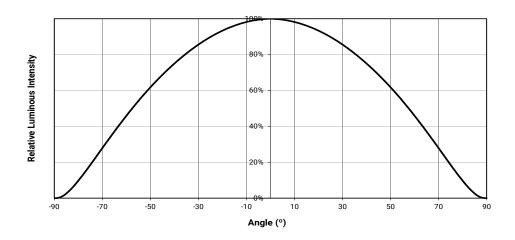
The relative luminous flux values provided below are the ratio of measurements of the CXB1830 LED at steady-state operation at the given conditions, divided by the flux measured during binning, which is a pulsed measurement at 800 mA at $T_1 = 85$ °C.

For example, at steady-state operation of Tc = 25 °C, I_F = 900 mA, the relative luminous flux ratio is 120% in the chart below. A CXB1830 LED that measures 3200 lm during binning will deliver 3840 lm (3200 * 1.2) at steady-state operation of Tc = 25 °C, I_F = 900 mA.





TYPICAL SPATIAL DISTRIBUTION



PERFORMANCE GROUPS - BRIGHTNESS ($I_F = 800 \text{ mA}, T_J = 85 ^{\circ}\text{C}$)

XLamp CXB1830 LEDs are tested for luminous flux and placed into one of the following bins.

Group Code	Minimum Luminous Flux	Maximum Luminous Flux
R4	2600	2780
S2	2780	2990
S4	2990	3200
T2	3200	3440
T4	3440	3680
U2	3680	3955
U4	3955	4230
V2	4230	4545
V4	4545	4860
W2	4860	5225



EASYWHITE® PERFORMANCE GROUPS - CHROMATICITY (T₁ = 85 °C)

XLamp CXB1830 LEDs are tested for chromaticity and placed into one of the regions defined by the following bounding coordinates.

EasyW	/hite Color Ter	nperatures – 2	2-Step
Code	сст	х	у
		0.3777	0.3739
40H	4000 K	0.3797	0.3816
40H	4000 K	0.3861	0.3855
		0.3838	0.3777
		0.4022	0.3858
35H	3500 K	0.4053	0.3942
3311		0.4125	0.3977
		0.4091	0.3891
		0.4287	0.3975
30H	3000 K	0.4328	0.4064
3011	3000 K	0.4390	0.4086
		0.4347	0.3996
		0.4524	0.4048
27H	2700 K	0.4574	0.4140
∠/∏	2700 K	0.4633	0.4154
		0.4581	0.4062

	EasyWhite Color Temperatures – 3-Step Ellipse											
Bin Code	ССТ	Cente	r Point	Major Axis	Minor Axis	Rotation Angle						
bin Code	Bin Code CC1	х	у	a b		(°)						
50G	5000 K	0.3447	0.3553	0.00840	0.00312	65.0						
40G	4000 K	0.3818	0.3797	0.00939	0.00402	53.7						
35G	3500 K	0.4073	0.3917	0.00927	0.00414	54.0						
30G	3000 K	0.4338	0.4030	0.00834	0.00408	53.2						
27G	2700 K	0.4577	0.4099	0.00834	0.00420	48.5						
22G	2200 K	0.5066	0.4158	0.00980	0.00480	45.5						

	EasyWhite Color Temperatures - 5-Step Ellipse											
Bin Code	сст	Cente	r Point	Major Axis	Minor Axis	Rotation Angle (°)						
	CCI	х	у	а	b							
65E	6500 K	0.3123	0.3282	0.01110	0.00550	61.0						
57E	5700 K	0.3287	0.3417	0.01230	0.00600	72.0						
50E	5000 K	0.3447	0.3553	0.01400	0.00520	65.0						
40E	4000 K	0.3818	0.3797	0.01565	0.00670	53.7						



PREMIUM COLOR PERFORMANCE GROUPS - CHROMATICITY (T_J = 85 °C)

XLamp CXB1830 LEDs are tested for chromaticity and placed into one of the regions defined by the following bounding coordinates.

Fidelity

EasyW	/hite Color Ter	nperatures – 2	2-Step
Code	сст	х	у
		0.3764	0.3711
L5A	4000 K	0.3784	0.3787
L5A	4000 K	0.3847	0.3826
		0.3825	0.3748
		0.4022	0.3858
35H	3500 K	0.4053	0.3942
3311	3500 K	0.4125	0.3977
		0.4091	0.3891
		0.4287	0.3975
30H	3000 K	0.4328	0.4064
30П	3000 K	0.4390	0.4086
		0.4347	0.3996
		0.4524	0.4048
27H	2700 K	0.4574	0.4140
Ζ/Π	2700 K	0.4633	0.4154
		0.4581	0.4062

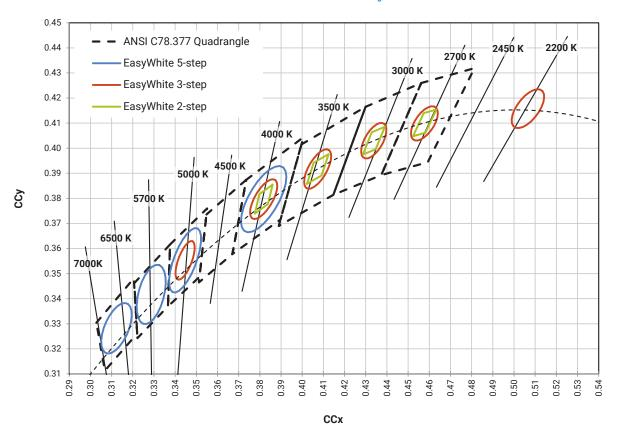
Specialty

EasyWhite Color Temperatures - 2-Step							
Code	ССТ	х	у				
L7B	3000 K	0.4263	0.3848				
		0.4296	0.3916				
		0.4361	0.3938				
		0.4326	0.3868				
L7C	3000 K	0.4192	0.3754				
		0.4224	0.3823				
		0.4291	0.3847				
		0.4257	0.3777				

EasyWhite Color Temperatures – 3-Step Ellipse								
Bin Code CCT	CCT	Center Point		Major Axis	Minor Axis	Rotation Angle		
	CCI	х	у	a	b	(°)		
31Q	3100 K	0.4236	0.3888	0.00848	0.00455	50.3		
30Q	3000 K	0.4305	0.3935	0.00834	0.00408	53.2		
30U	3000 K	0.4274	0.3837	0.00834	0.00408	53.2		



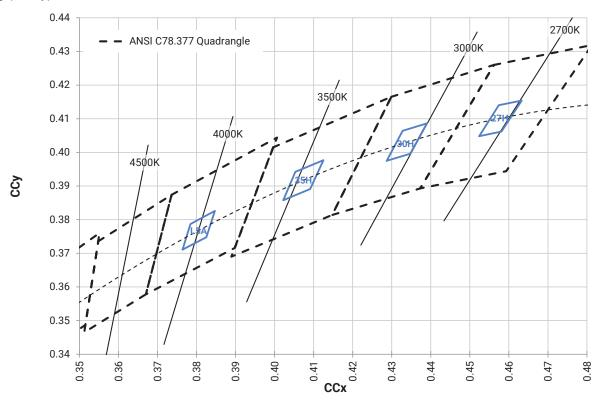
EASYWHITE® BINS PLOTTED ON THE 1931 CIE COLOR SPACE (T_J = 85 °C)





PREMIUM COLOR BINS PLOTTED ON THE 1931 CIE COLOR SPACE (T₁ = 85 °C)

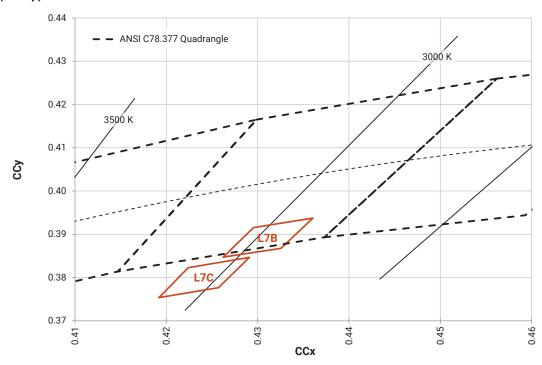
Fidelity (2-step)



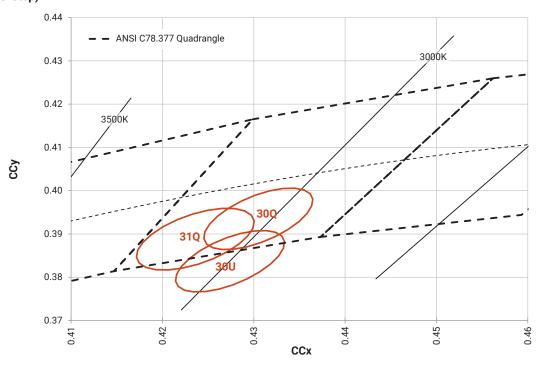


PREMIUM COLOR BINS PLOTTED ON THE 1931 CIE COLOR SPACE (T_J = 85 °C) - CONTINUED

Speciality (2-step)



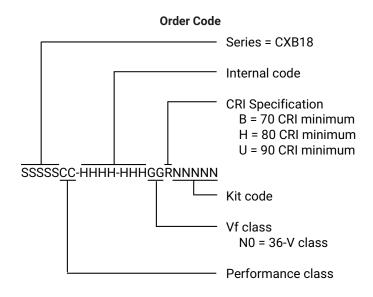
Speciality (3-step)

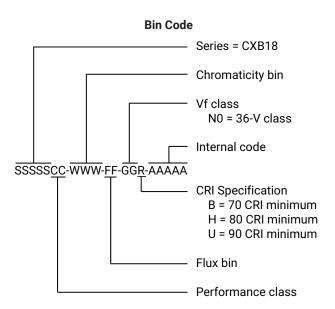




BIN AND ORDER CODE FORMATS

Bin codes and order codes are configured as follows:





MECHANICAL DIMENSIONS

Dimensions are in mm.

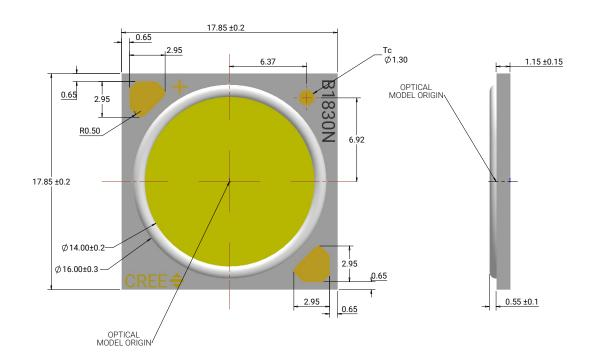
Tolerances unless otherwise

specified: ±.13

x° <u>+</u>1°

Meaning of B1830N

B1830N = 36-V CXB1830





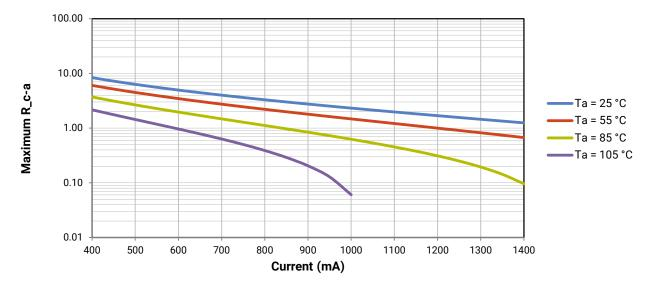
THERMAL DESIGN

The CXB family of LED arrays can include over a hundred different LED die inside one package, and thus over a hundred different junction temperatures (T_j) . Cree LED has intentionally removed junction-temperature-based operating limits and replaced the commonplace maximum T_j calculations with maximum ratings based on forward current (I_F) and case temperature (Tc). No additional calculations are required to ensure that the CXB LED is being operated within its designed limits. LES temperature measurement provides additional verification of good thermal design. Please refer to page 2 for the Operating Limit specifications.

There is no need to calculate for T_J inside the package, as the thermal management design process, specifically from T_{SP} to ambient (T_a) , remains identical to any other LED component. For more information on thermal management of XLamp LEDs, please refer to the Thermal Management application note. For CXB soldering recommendations and more information on thermal interface materials (TIM), LES temperature measurement, and connection methods, please refer to the XLamp CX Family LEDs soldering and handling document. The CX Family LED Design Guide provides basic information on the requirements to use XLamp CXB LEDs successfully in luminaire designs.

To keep the CXB1830 LED at or below the maximum rated Tc, the case to ambient temperature thermal resistance (R_c-a) must be at or below the maximum R_c-a value shown on the following graph, depending on the operating environment. The y-axis in the graph is a base 10 logarithmic scale.

As the figure at right shows, the R_c-a value is the sum of the thermal resistance of the TIM (R_tim) plus the thermal resistance of the heat sink (R_hs).





NOTES

Measurements

The luminous flux, radiant power, chromaticity, forward voltage and CRI measurements in this document are binning specifications only and solely represent product measurements as of the date of shipment. These measurements will change over time based on a number of factors that are not within Cree LED's control and are not intended or provided as operational specifications for the products. Calculated values are provided for informational purposes only and are not intended or provided as specifications.

Pre-Release Qualification Testing

Please read the LED Reliability Overview for details of the qualification process Cree LED applies to ensure long-term reliability for XLamp LEDs and details of Cree LED's pre-release qualification testing for XLamp LEDs.

Lumen Maintenance

Cree LED now uses standardized IES LM-80-08 and TM-21-11 methods for collecting long-term data and extrapolating LED lumen maintenance. For information on the specific LM-80 data sets available for this LED, refer to the public LM-80 results document.

Please read the Long-Term Lumen Maintenance application note for more details on Cree LED's lumen maintenance testing and forecasting. Please read the Thermal Management application note for details on how thermal design, ambient temperature, and drive current affect the LED junction temperature.

RoHS Compliance

The levels of RoHS restricted materials in this product are below the maximum concentration values (also referred to as the threshold limits) permitted for such substances, or are used in an exempted application, in accordance with EU Directive 2011/65/EC (RoHS2), as implemented January 2, 2013. RoHS Declarations for this product can be obtained from your Cree LED representative or from the Product Ecology section of the Cree LED website.

REACH Compliance

REACH substances of very high concern (SVHCs) information is available for this product. Since the European Chemical Agency (ECHA) has published notice of their intent to frequently revise the SVHC listing for the foreseeable future, please contact a Cree LED representative to insure you get the most up-to-date REACH Declaration. REACH banned substance information (REACH Article 67) is also available upon request.

UL® Recognized Component

This product meets the requirements to be considered a UL Recognized Component with Level 4 enclosure consideration. The LED package or a portion thereof has been investigated as a fire and electrical enclosure per ANSI/UL 8750.

Vision Advisory

WARNING: Do not look at an exposed lamp in operation. Eye injury can result. For more information about LEDs and eye safety, please rrefer to the LED Eye Safety application note.



PACKAGING

CXB1830 LEDs are packaged in trays of 20. Five trays are sealed in an anti-static bag and placed inside a carton, for a total of 100 LEDs per carton. Each carton contains 100 LEDs from the same performance bin.

