XLamp[®] CXB1310 LED



PRODUCT DESCRIPTION

CXB1310 High Density (HD) LED arrays are • the next generation of high lumen density LED arrays. Incorporating elements of Cree LED's SC5 Technology® Platform, the CXB1310 HD LED arrays deliver the most lumens in the industry for their light-emitting surface (LES) size, enabling radically • new and differentiated LED lighting form factors for applications like tracks, lamps • and downlights. The industry-leading performance of the CXB1310 HD LED arrays allows lighting manufacturers to • develop compact, cutting-edge products • that deliver high performance and energy savings.

The CX Family LED Design Guide provides • basic information on the requirements to • use the CXB1310 HD LED array successfully • in luminaire designs. •

FEATURES

- Available in 5-step EasyWhite[®] bins at 4000 K, 5000 K, 5700 K & 6500 K, 3-step EasyWhite bins at 2200 K, 2700 K, 3000 K, 3500 K, 4000 K & 5000 K and 2-step EasyWhite bins at 2700 K, 3000 K, 3500 K & 4000 K CCT
- Available in 70-, 80-, 90- and 95-minimum CRI options
- Premium Color 2- and 3-step binning
 Forward voltage options: 18-V class &
 36-V class
- 85 °C binning and characterization
- Maximum drive current: 1400 mA (18 V), 700mA (36 V)
- 115° viewing angle, uniform chromaticity profile
- Top-side solder connections
- Thermocouple attach point
- NEMA SSL-3 2011 standard flux bins
- RoHS and REACH compliant
- UL[®] recognized component (E349212)

TABLE OF CONTENTS

Characteristics 2
Operating Limits
Flux Characteristics, EasyWhite® Order
Codes and Bins - 18 V 4
Flux Characteristics, Premium Color Order
Codes and Bins - 18 V 6
Flux Characteristics, EasyWhite® Order
Codes and Bins - 36 V 7
Flux Characteristics, Premium Color Order
Codes and Bins - 36 V 9
Relative Spectral Power Distribution,
EasyWhite®10
Relative Spectral Power Distribution,
Premium Color 11
Electrical Characteristics12
Relative Luminous Flux13
Typical Spatial Distribution15
Performance Groups - Brightness15
Performance Groups - Chromaticity 16
Premium Color Performance Groups -
Chromaticity 17
EasyWhite [®] Bins Plotted on the 1931 CIE
Color Space 18
Premium Color Bins Plotted on the 1931
CIE Color Space 19
Bin and Order Code Formats21
Mechanical Dimensions 21
Thermal Design
Notes
Packaging25



Cree LED / 4001 E. Hwy. 54, Suite 2000 / Durham, NC 27709 USA / +1.919.313.5330 / www.cree-led.com

1

CHARACTERISTICS

Characteristics	Unit	Minimum	Typical	Maximum
Viewing angle (FWHM)	degrees		115	
ESD withstand voltage (HBM per Mil-Std-883D)	V			8000
DC forward current (18 V)	mA			1400*
DC forward current (36 V)	mA			700*
Reverse current	mA			0.1
Forward voltage (18 V, @ 700 mA, 85 °C)	V		16.5	18.5
Forward voltage (36 V, @ 350 mA, 85 °C)	V		33.0	37.0

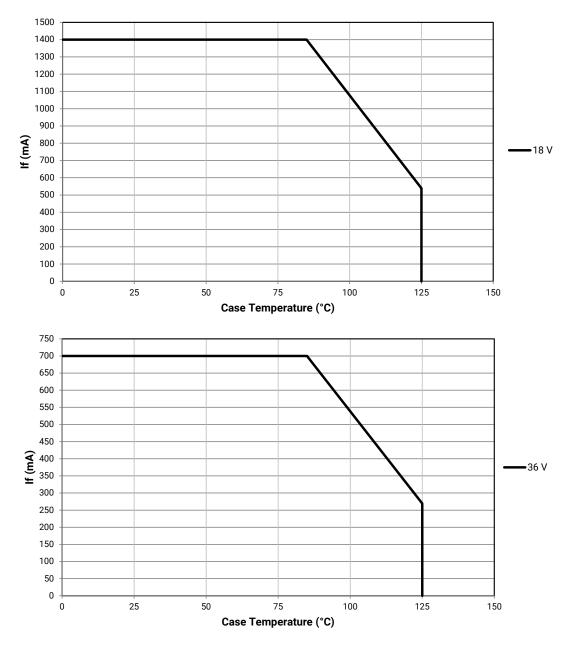
* Refer to the Operating Limits section.



OPERATING LIMITS

The maximum current rating of the CXB1310 depends on the case temperature (Tc) when the LED has reached thermal equilibrium under steady-state operation. The graphs shown below assume that the system design employs good thermal management (thermal interface material and heat sink) and may vary when poor thermal management is employed. Please refer to the Mechanical Dimensions section on page 21 for the location of the Tc measurement point.

Another important factor in good thermal management is the temperature of the Light Emitting Surface (LES). Cree LED recommends a maximum LES temperature of 135 °C to ensure optimal LED lifetime. Please refer to the Thermal Design section on page 22 for more information on LES temperature measurement.



© 2016-2023 Cree LED. The information in this document is subject to change without notice. Cree[®], the Cree logo, XLamp[®], EasyWhite[®], SC5 Technology[®] and the Cree LED logo are registered trademarks of Cree LED. UL[®] and the UL logo are registered trademarks of UL LLC.

FLUX CHARACTERISTICS, EASYWHITE® ORDER CODES AND BINS - 18 V (I_F = 700 mA, T_J = 85 °C)

The following table provides order codes for XLamp CXB1310 LEDs. For a complete description of the order code nomenclature, please see the Bin and Order Code Formats section (page 21).

	CI	RI*	Minir	num Lumin	ous Flux		2-Step		3-Step		5-Step
Nominal CCT	Min	Тур	Group	Flux (lm) @ 85 °C	Flux (Im) @ 25 °C**	Group	Order Code	Group	Order Code	Group	Order Code
	70		N2	1590	1733					65E	CXB1310-0000- 000F0BN265E
6500 K	70		N4	1710	1864					ODE	CXB1310-0000- 000F0BN465E
0300 K	80		M4	1485	1618					65E	CXB1310-0000- 000F0HM465E
	00		N2	1590	1733					USE	CXB1310-0000- 000F0HN265E
	70		N2	1590	1733					57E	CXB1310-0000- 000F0BN257E
5700 K			N4	1710	1864					072	CXB1310-0000- 000F0BN457E
	80		M4	1485	1618					57E	CXB1310-0000- 000F0HM457E
			N2	1590	1733					072	CXB1310-0000- 000F0HN257E
	70		N2	1590	1733					50E	CXB1310-0000- 000F0BN250E
			N4	1710	1864						CXB1310-0000- 000F0BN450E
5000 K	80		M4	1485	1618			50G	CXB1310-0000- 000F0HM450G		
			N2	1590	1733				CXB1310-0000- 000F0HN250G		
	90	92	K4	1290	1406			50G	CXB1310-0000- 000F0UK450G		
			M2	1380	1504				CXB1310-0000- 000F0UM250G		
	70		N2	1590	1733					40E	CXB1310-0000- 000F0BN240E
			N4	1710	1864						CXB1310-0000- 000F0BN440E
4000 K	80		M4	1485	1618	40H	CXB1310-0000- 000F0HM440H	40G	CXB1310-0000- 000F0HM440G		
			N2	1590	1733		CXB1310-0000- 000F0HN240H		CXB1310-0000- 000F0HN240G		
	90	92	K4	1290	1406	40H	CXB1310-0000- 000F0UK440H	40G	CXB1310-0000- 000F0UK440G		
			M2	1380	1504		CXB1310-0000- 000F0UM240H		CXB1310-0000- 000F0UM240G		

Notes

Cree LED maintains a tolerance of \pm 7% on flux and power measurements, \pm 0.005 on chromaticity (CCx, CCy) measurements and a tolerance of \pm 2 on CRI measurements. See the Measurements section (page 24).

• CXB1310 LED order codes specify only a minimum flux bin and not a maximum. Cree LED may ship reels in flux bins higher than the minimum specified by the order code without advance notice. Shipments will always adhere to the chromaticity bin restrictions specified by the order code.

* For 80 CRI minimum LEDs, CRI R9 minimum is 0 with a ±2 tolerance. For 90 CRI minimum LEDs, CRI R9 typical is 60.

** Flux values @ 25 °C are calculated and for reference only.

4

	CF	XI *	Minin	num Lumin	ous Flux		2-Step		3-Step		5-Step
Nominal CCT	Min	Тур	Group	Flux (lm) @ 85 °C	Flux (Im) @ 25 °C**	Group	Order Code	Group	Order Code	Group	Order Code
	80		M2	1380	1504	35H	CXB1310-0000- 000F0HM235H	35G	CXB1310-0000- 000F0HM235G		
3500 K	80		M4	1485	1618	301	CXB1310-0000- 000F0HM435H	306	CXB1310-0000- 000F0HM435G		
3300 K	90	92	K2	1200	1308	35H	CXB1310-0000- 000F0UK235H	35G	CXB1310-0000- 000F0UK235G		
	90	92	K4	1290	1406	201	CXB1310-0000- 000F0UK435H	300	CXB1310-0000- 000F0UK435G		
	80		M2	1380	1504	30H	CXB1310-0000- 000F0HM230H	30G	CXB1310-0000- 000F0HM230G		
3000 K	80		M4	1485	1618	301	CXB1310-0000- 000F0HM430H	300	CXB1310-0000- 000F0HM430G		
3000 K	90	92	J4	1120	1221	30H	CXB1310-0000- 000F0UJ430H	30G	CXB1310-0000- 000F0UJ430G		
	90	92	K2	1200	1308	30H	CXB1310-0000- 000F0UK230H	30G	CXB1310-0000- 000F0UK230G		
	80		K4	1290	1406	27H	CXB1310-0000- 000F0HK427H	27G	CXB1310-0000- 000F0HK427G		
2700 K	80		M2	1380	1504	2/П	CXB1310-0000- 000F0HM227H	276	CXB1310-0000- 000F0HM227G		
2700 K	90	92	J4	1120	1221	27H	CXB1310-0000- 000F0UJ427H	27G	CXB1310-0000- 000F0UJ427G		
	90	92	K2	1200	1308	2/П	CXB1310-0000- 000F0UK227H	276	CXB1310-0000- 000F0UK227G		
2200 K	80		J4	1120	1221			22G	CXB1310-0000- 000F0HJ422G		

FLUX CHARACTERISTICS, EASYWHITE® ORDER CODES AND BINS - 18 V (I_F = 700 mA, T_J = 85 °C) - CONTINUED

Notes

- Cree LED maintains a tolerance of ±7% on flux and power measurements, ±0.005 on chromaticity (CCx, CCy) measurements and a tolerance of ±2 on CRI measurements. See the Measurements section (page 24).
- CXB1310 LED order codes specify only a minimum flux bin and not a maximum. Cree LED may ship reels in flux bins higher than the minimum specified by the order code without advance notice. Shipments will always adhere to the chromaticity bin restrictions specified by the order code.
- * For 80 CRI minimum LEDs, CRI R9 minimum is 0 with a ±2 tolerance. For 90 CRI minimum LEDs, CRI R9 typical is 60.
- ** Flux values @ 25 °C are calculated and for reference only.

FLUX CHARACTERISTICS, PREMIUM COLOR ORDER CODES AND BINS - 18 V (I_F = 700 mA, T_J = 85 °C)

Fidelity

	CF	RI*	Minin	num Lumin	ous Flux	Typical		2-Step
Nominal CCT	Min	Тур	Group	Flux (lm) @ 85 °C	Flux (Im) @ 25 °C**	Luminous Flux (lm) @ 85 °C	Group	Order Code
4000 K	95	98	K2	1200	1308	1286	L5A	CXB1310-0000-000F0ZK2L5A
3500 K	95	98	J4	1120	1221	1239	35H	CXB1310-0000-000F0ZJ435H
3000 K	95	98	J4	1120	1221	1191	30H	CXB1310-0000-000F0ZJ430H
2700 K	95	98	J2	1040	1133	1124	27H	CXB1310-0000-000F0ZJ227H

Specialty

	CRI Minimum Luminous Flux Typical			2-Step	3-Step							
Nominal CCT	Min	Тур	Group	Flux (lm) @ 85 °C	Flux (lm) @ 25 °C**	Luminous Flux (Im) @ 85 °C	Group	Order Code	Group	Order Code	Group	Order Code
3100 K	90	92	K2	1200	1308	1330			31Q	CXB1310-0000- 000F0UK231Q		
	80		M2	1380	1504	1529	L7B	CXB1310-0000- 000F0HM2L7B				
3000 K	90	92	K2	1200	1308	1300			30Q	CXB1310-0000- 000F0UK230Q	30U	CXB1310-0000- 000F0UK230U
	95	98	J2	1040	1133	1100	L7C	CXB1310-0000- 000F0ZJ2L7C				

Notes

- Cree LED maintains a tolerance of ±7% on flux and power measurements, ±0.005 on chromaticity (CCx, CCy) measurements and a tolerance of ±2 on CRI measurements. See the Measurements section (page 24).
- CXB1310 LED order codes specify only a minimum flux bin and not a maximum. Cree LED may ship reels in flux bins higher than the minimum specified by the order code without advance notice. Shipments will always adhere to the chromaticity bin restrictions specified by the order code.
- * For 80 CRI minimum LEDs, CRI R9 minimum is 0 with a ±2 tolerance. For 90 CRI minimum LEDs, CRI R9 typical is 60.
- ** Flux values @ 25 °C are calculated and for reference only.

FLUX CHARACTERISTICS, EASYWHITE® ORDER CODES AND BINS - 36 V (I_F = 350 mA, T_J = 85 °C)

The following table provides order codes for XLamp CXB1310 LEDs. For a complete description of the order code nomenclature, please see the Bin and Order Code Formats section (page 21).

	CI	RI*	Minir	num Lumin	ous Flux		2-Step		3-Step		5-Step
Nominal CCT	Min	Тур	Group	Flux (lm) @ 85 °C	Flux (Im) @ 25 °C**	Group	Order Code	Group	Order Code	Group	Order Code
	70		N2	1590	1733					65E	CXB1310-0000- 000N0BN265E
6500 K	70		N4	1710	1864					ODE	CXB1310-0000- 000N0BN465E
0300 K	80		M4	1485	1618					65E	CXB1310-0000- 000N0HM465E
	00		N2	1590	1733					UJL	CXB1310-0000- 000N0HN265E
	70		N2	1590	1733					57E	CXB1310-0000- 000N0BN257E
5700 K			N4	1710	1864					072	CXB1310-0000- 000N0BN457E
0,001	80		M4	1485	1618					57E	CXB1310-0000- 000N0HM457E
			N2	1590	1733					072	CXB1310-0000- 000N0HN257E
	70		N2	1590	1733					50E	CXB1310-0000- 000N0BN250E
			N4	1710	1864						CXB1310-0000- 000N0BN450E
5000 K	80		M4	1485	1618			50G	CXB1310-0000- 000N0HM450G		
			N2	1590	1733				CXB1310-0000- 000N0HN250G		
	90	92	K4	1290	1406			50G	CXB1310-0000- 000N0UK450G		
			M2	1380	1504				CXB1310-0000- 000N0UM250G		
	70		N2	1590	1733					40E	CXB1310-0000- 000N0BN240E
			N4	1710	1864						CXB1310-0000- 000N0BN440E
4000 K	80		M4	1485	1618	40H	CXB1310-0000- 000N0HM440H	40G	CXB1310-0000- 000N0HM440G		
			N2	1590	1733		CXB1310-0000- 000N0HN240H		CXB1310-0000- 000N0HN240G		
	90	92	K4	1290	1406	40H	CXB1310-0000- 000N0UK440H	40G	CXB1310-0000- 000N0UK440G		
	50	52	M2	1380	1504	1011	CXB1310-0000- 000N0UM240H	100	CXB1310-0000- 000N0UM240G		

Notes

Cree LED maintains a tolerance of \pm 7% on flux and power measurements, \pm 0.005 on chromaticity (CCx, CCy) measurements and a tolerance of \pm 2 on CRI measurements. See the Measurements section (page 24).

• CXB1310 LED order codes specify only a minimum flux bin and not a maximum. Cree LED may ship reels in flux bins higher than the minimum specified by the order code without advance notice. Shipments will always adhere to the chromaticity bin restrictions specified by the order code.

* For 80 CRI minimum LEDs, CRI R9 minimum is 0 with a ±2 tolerance. For 90 CRI minimum LEDs, CRI R9 typical is 60.

** Flux values @ 25 °C are calculated and for reference only.

7

	CF	RI *	Minin	num Lumin	ous Flux		2-Step		3-Step		5-Step
Nominal CCT	Min	Тур	Group	Flux (lm) @ 85 °C	Flux (Im) @ 25 °C**	Group	Order Code	Group	Order Code	Group	Order Code
	80		M2	1380	1504	35H	CXB1310-0000- 000N0HM235H	35G	CXB1310-0000- 000N0HM235G		
3500 K	80		M4	1485	1618	301	CXB1310-0000- 000N0HM435H	306	CXB1310-0000- 000N0HM435G		
5500 K	90	92	K2	1200	1308	35H	CXB1310-0000- 000N0UK235H	35G	CXB1310-0000- 000N0UK235G		
	90	92	K4	1290	1406	201	CXB1310-0000- 000N0UK435H	300	CXB1310-0000- 000N0UK435G		
	80		M2	1380	1504	30H	CXB1310-0000- 000N0HM230H	30G	CXB1310-0000- 000N0HM230G		
3000 K	80		M4	1485	1618	30H	CXB1310-0000- 000N0HM430H	30G	CXB1310-0000- 000N0HM430G		
3000 K	90	92	J4	1120	1221	30H	CXB1310-0000- 000N0UJ430H	30G	CXB1310-0000- 000N0UJ430G		
	90	92	K2	1200	1308	30H	CXB1310-0000- 000N0UK230H	30G	CXB1310-0000- 000N0UK230G		
	80		K4	1290	1406	27H	CXB1310-0000- 000N0HK427H	27G	CXB1310-0000- 000N0HK427G		
2700 K	80		M2	1380	1504	2/П	CXB1310-0000- 000N0HM227H	276	CXB1310-0000- 000N0HM227G		
2700 K	90	92	J4	1120	1221	27H	CXB1310-0000- 000N0UJ427H	27G	CXB1310-0000- 000N0UJ427G		
	90	92	K2	1200	1308	2/П	CXB1310-0000- 000N0UK227H	276	CXB1310-0000- 000N0UK227G		
2200 K	80		J4	1120	1221			22G	CXB1310-0000- 000N0HJ422G		

FLUX CHARACTERISTICS, EASYWHITE® ORDER CODES AND BINS - 36 V (I_F = 350 mA, T_J = 85 °C) - CONTINUED

Notes

- Cree LED maintains a tolerance of ±7% on flux and power measurements, ±0.005 on chromaticity (CCx, CCy) measurements and a tolerance of ±2 on CRI measurements. See the Measurements section (page 24).
- CXB1310 LED order codes specify only a minimum flux bin and not a maximum. Cree LED may ship reels in flux bins higher than the minimum specified by the order code without advance notice. Shipments will always adhere to the chromaticity bin restrictions specified by the order code.
- * For 80 CRI minimum LEDs, CRI R9 minimum is 0 with a ±2 tolerance. For 90 CRI minimum LEDs, CRI R9 typical is 60.
- ** Flux values @ 25 °C are calculated and for reference only.

FLUX CHARACTERISTICS, PREMIUM COLOR ORDER CODES AND BINS - 36 V (I_F = 350 mA, T_J = 85 °C)

Fidelity

	CF	RI*	Minir	num Lumin	ous Flux	Typical		2-Step
Nominal CCT	Min	Тур	Group	Flux (lm) @ 85 °C	Flux (Im) @ 25 °C**	Luminous Flux (lm) @ 85 °C	Group	Order Code
4000 K	95	98	K2	1200	1308	1286	L5A	CXB1310-0000-000N0ZK2L5A
3500 K	95	98	J4	1120	1221	1239	35H	CXB1310-0000-000N0ZJ435H
3000 K	95	98	J4	1120	1221	1191	30H	CXB1310-0000-000N0ZJ430H
2700 K	95	98	J2	1040	1133	1124	27H	CXB1310-0000-000N0ZJ227H

Specialty

	CRI Minimum Luminous Flux Typical 2-Step		Minimum Luminous Flux			3-Step						
Nominal CCT	Min	Тур	Group	Flux (lm) @ 85 °C	Flux (lm) @ 25 °C**	Luminous Flux (Im) @ 85 °C	Group	Order Code	Group	Order Code	Group	Order Code
3100 K	90	92	K2	1200	1308	1330			31Q	CXB1310-0000- 000N0UK231Q		
	80		M2	1380	1504	1529	L7B	CXB1310-0000- 000N0HM2L7B				
3000 K	90	92	K2	1200	1308	1300			30Q	CXB1310-0000- 000N0UK230Q	30U	CXB1310-0000- 000N0UK230U
	95	98	J2	1040	1133	1100	L7C	CXB1310-0000- 000N0ZJ2L7C				

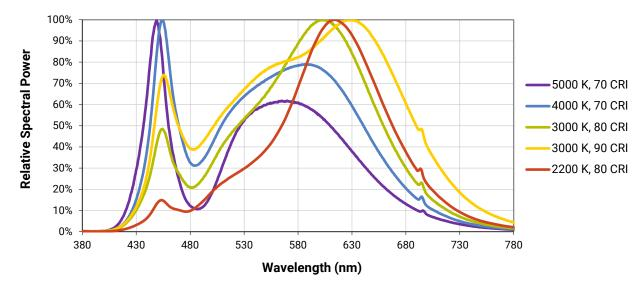
Notes

- Cree LED maintains a tolerance of ±7% on flux and power measurements, ±0.005 on chromaticity (CCx, CCy) measurements and a tolerance of ±2 on CRI measurements. See the Measurements section (page 24).
- CXB1310 LED order codes specify only a minimum flux bin and not a maximum. Cree LED may ship reels in flux bins higher than the minimum specified by the order code without advance notice. Shipments will always adhere to the chromaticity bin restrictions specified by the order code.
- * For 80 CRI minimum LEDs, CRI R9 minimum is 0 with a ±2 tolerance. For 90 CRI minimum LEDs, CRI R9 typical is 60.
- ** Flux values @ 25 °C are calculated and for reference only.



RELATIVE SPECTRAL POWER DISTRIBUTION, EASYWHITE®

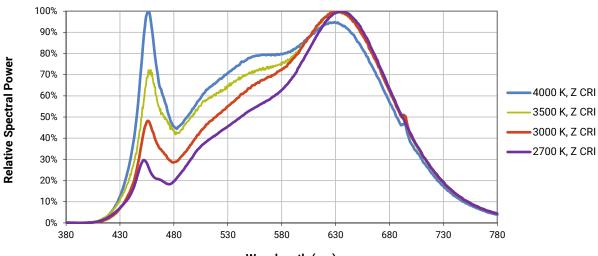
The following graphs are the result of a series of pulsed measurements at 700 mA for the 18-V CXB1310 LED and 350 mA for the 36-V CXB1310 LED and T₁ = 85 °C.



RELATIVE SPECTRAL POWER DISTRIBUTION, PREMIUM COLOR

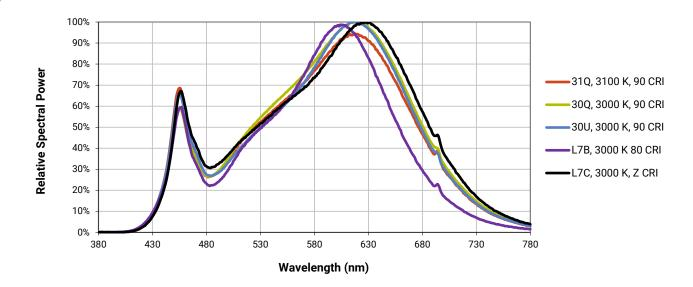
The following graphs are the result of a series of pulsed measurements at 700 mA for the 18-V CXB1310 LED and 350 mA for the 36-V CXB1310 LED and T₁ = 85 °C.

Fidelity



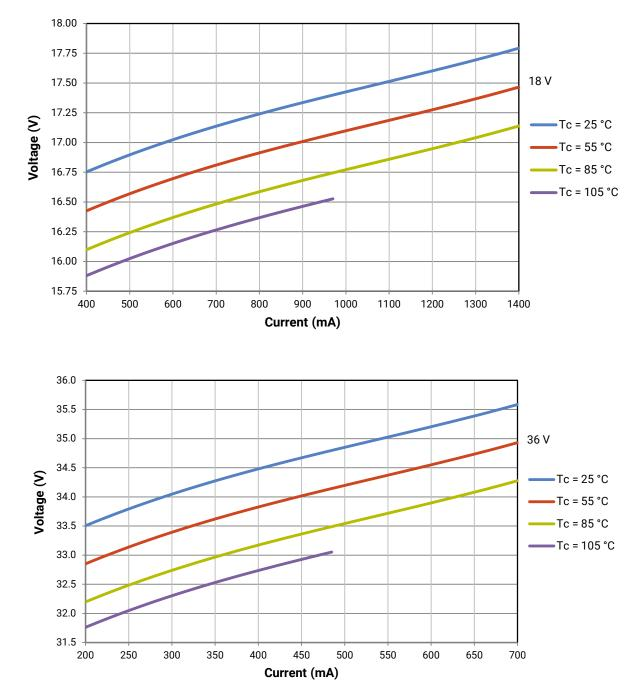
Wavelength (nm)

Specialty





ELECTRICAL CHARACTERISTICS



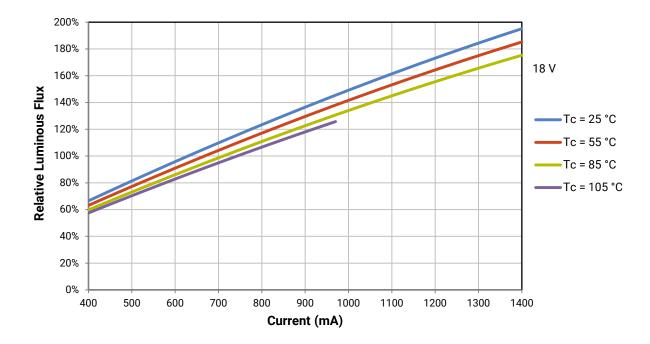
The following graphs are the result of a series of steady-state measurements.

RELATIVE LUMINOUS FLUX

The relative luminous flux values provided below are the ratio of:

- · Measurements of CXB1310 at steady-state operation at the given conditions, divided by
- Flux measured during binning, which is a pulsed measurement at 700 mA at T_J = 85 °C for the 18-V CXB1310 LED.

For example, at steady-state operation of Tc = 55 °C, I_F = 1000 mA, the relative luminous flux ratio is 140% in the chart below. An 18-V CXB1310 LED that measures 1200 lm during binning will deliver 1680 lm (1200 * 1.4) at steady-state operation of Tc = 55 °C, I_F = 1000 mA.

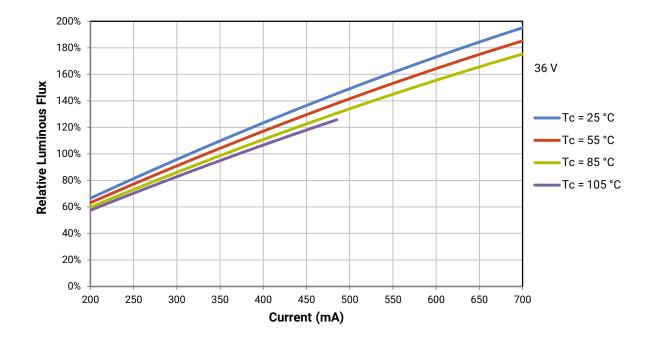


RELATIVE LUMINOUS FLUX - CONTINUED

The relative luminous flux values provided below are the ratio of:

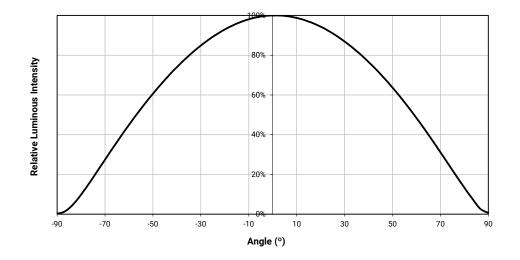
- · Measurements of CXB1310 at steady-state operation at the given conditions, divided by
- Flux measured during binning, which is a pulsed measurement at 350 mA at T₁ = 85 °C for the 36-V CXB1310 LED.

For example, at steady-state operation of Tc = 55 °C, $I_F = 500$ mA, the relative luminous flux ratio is 140% in the chart below. A 36-V CXB1310 LED that measures 1200 lm during binning will deliver 1680 lm (1200 * 1.4) at steady-state operation of Tc = 55 °C, $I_F = 500$ mA.





TYPICAL SPATIAL DISTRIBUTION



PERFORMANCE GROUPS - BRIGHTNESS (18 V, I_F = 700 mA; 36 V, I_F = 350 mA, T_J = 85 °C)

Group Code	Minimum Luminous Flux	Maximum Luminous Flux
J2	1040	1120
J4	1120	1200
K2	1200	1290
K4	1290	1380
M2	1380	1485
M4	1485	1590
N2	1590	1710
N4	1710	1830
P2	1830	1965



PERFORMANCE GROUPS - CHROMATICITY (T_J = 85 °C)

XLamp CXB1310 LEDs are tested for chromaticity and placed into one of the regions defined by the following bounding coordinates.

EasyWhite Color Temperatures – 2-Step					
Code	сст	x	у		
	4000 K	0.3777	0.3739		
40H		0.3797	0.3816		
40H		0.3861	0.3855		
		0.3838	0.3777		
	3500 K	0.4022	0.3858		
35H		0.4053	0.3942		
300		0.4125	0.3977		
		0.4091	0.3891		
	3000 K	0.4287	0.3975		
30H		0.4328	0.4064		
30H		0.4390	0.4086		
		0.4347	0.3996		
	2700 K	0.4524	0.4048		
27H		0.4574	0.4140		
		0.4633	0.4154		
		0.4581	0.4062		

EasyWhite Color Temperatures – 3-Step Ellipse						
Dis Oct	Center Point		Major Axis	Minor Axis	Rotation Angle	
Bin Code	Bin Code CCT	x	у	а	b	(°)
50G	5000 K	0.3447	0.3553	0.00840	0.00312	65.0
40G	4000 K	0.3818	0.3797	0.00939	0.00402	53.7
35G	3500 K	0.4073	0.3917	0.00927	0.00414	54.0
30G	3000 K	0.4338	0.4030	0.00834	0.00408	53.2
30Q	3000 K	0.4305	0.3935	0.00834	0.00408	53.2
30U	3000 K	0.4274	0.3837	0.00834	0.00408	53.2
27G	2700 K	0.4577	0.4099	0.00834	0.00420	48.5
22G	2200 K	0.5066	0.4158	0.00980	0.00480	45.5

EasyWhite Color Temperatures – 5-Step Ellipse						
Bin Code CCT	Center Point		Major Axis	Minor Axis	Rotation Angle	
	x	у	а	b	(°)	
65E	6500 K	0.3123	0.3282	0.01110	0.00550	61.0
57E	5700 K	0.3287	0.3417	0.01230	0.00600	72.0
50E	5000 K	0.3447	0.3553	0.01400	0.00520	65.0
40E	4000 K	0.3818	0.3797	0.01565	0.00670	53.7

PREMIUM COLOR PERFORMANCE GROUPS - CHROMATICITY (T_J = 85 °C)

XLamp CXB1820 LEDs are tested for chromaticity and placed into one of the regions defined by the following bounding coordinates.

Fidelity

EasyWhite Color Temperatures – 2-Step					
Code	сст	x	у		
	4000 K	0.3764	0.3711		
L 5A		0.3784	0.3787		
LJA		0.3847	0.3826		
		0.3825	0.3748		
	3500 K	0.4022	0.3858		
35H		0.4053	0.3942		
301		0.4125	0.3977		
		0.4091	0.3891		
	3000 K	0.4287	0.3975		
30H		0.4328	0.4064		
300		0.4390	0.4086		
		0.4347	0.3996		
	2700 K	0.4524	0.4048		
27H		0.4574	0.4140		
2/П		0.4633	0.4154		
		0.4581	0.4062		

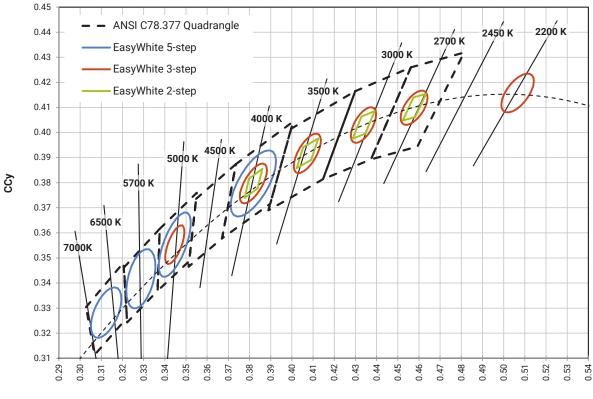
Specialty

EasyWhite Color Temperatures – 2-Step					
Code	сст	x	у		
L7B	3000 K	0.4263	0.3848		
		0.4296	0.3916		
		0.4361	0.3938		
		0.4326	0.3868		
L7C	3000 K	0.4192	0.3754		
		0.4224	0.3823		
		0.4291	0.3847		
		0.4257	0.3777		

EasyWhite Color Temperatures – 3-Step Ellipse						
Bin Code CCT	Center Point		Major Axis	Minor Axis	Rotation Angle	
		x	у	а	b	(°)
31Q	3100 K	0.4236	0.3888	0.00848	0.00455	50.3
30Q	3000 K	0.4305	0.3935	0.00834	0.00408	53.2
30U	3000 K	0.4274	0.3837	0.00834	0.00408	53.2



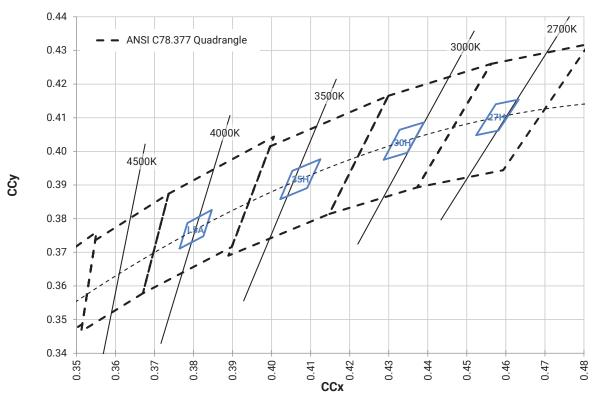
EASYWHITE® BINS PLOTTED ON THE 1931 CIE COLOR SPACE (T₁ = 85 °C)



CCx

PREMIUM COLOR BINS PLOTTED ON THE 1931 CIE COLOR SPACE (T₁ = 85 °C)

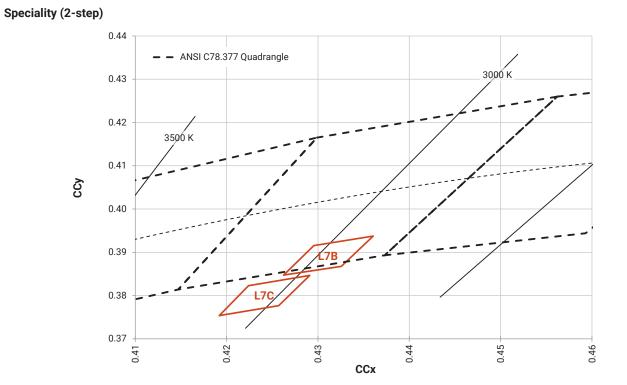
Fidelity (2-step)



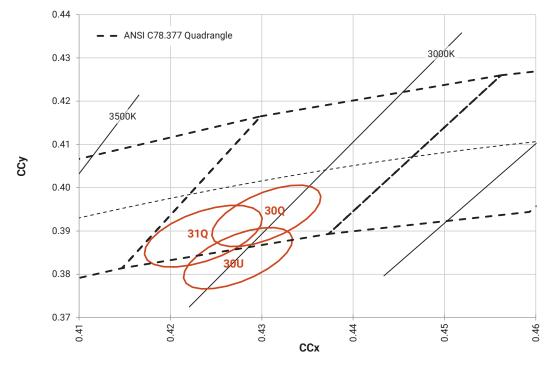




PREMIUM COLOR BINS PLOTTED ON THE 1931 CIE COLOR SPACE (T_ = 85 °C) - CONTINUED



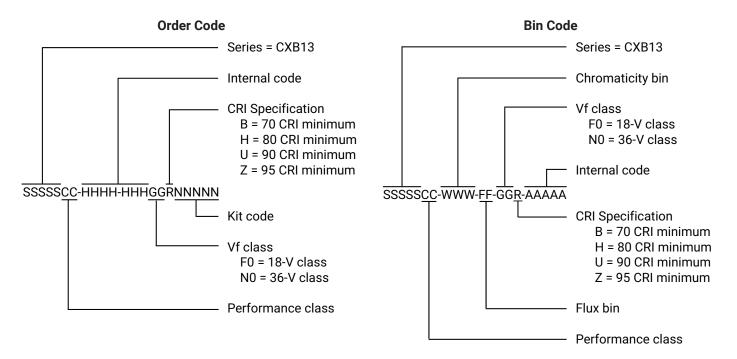
Speciality (3-step)



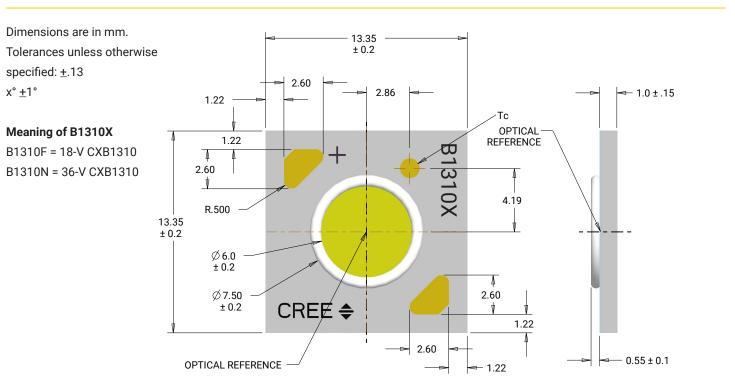


BIN AND ORDER CODE FORMATS

Bin codes and order codes are configured as follows:



MECHANICAL DIMENSIONS



© 2016-2023 Cree LED. The information in this document is subject to change without notice. Cree®, the Cree logo, XLamp®, EasyWhite®, SC5 Technology® and the Cree LED logo are registered trademarks of Cree LED. UL® and the UL logo are registered trademarks of UL LLC.

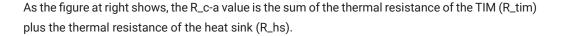
THERMAL DESIGN

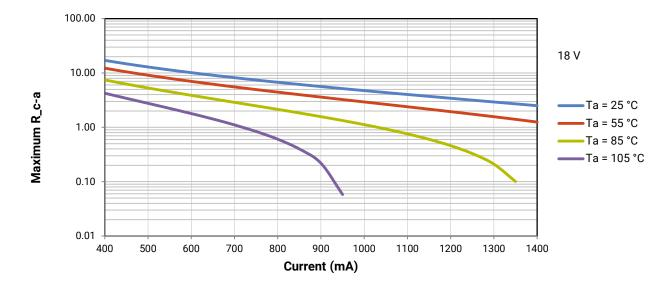
The CXB family of LED arrays can include over a hundred different LED die inside one package, and thus over a hundred different junction temperatures (T_j). Cree LED has intentionally removed junction-temperature-based operating limits and replaced the commonplace maximum T_j calculations with maximum ratings based on forward current (I_F) and case temperature (Tc). No additional calculations are required to ensure that the CXB LED is being operated within its designed limits. LES temperature measurement provides additional verification of good thermal design. Please refer to page 3 for the Operating Limit specifications.

There is no need to calculate for T_J inside the package, as the thermal management design process, specifically from T_{sp} to ambient (T_a), remains identical to any other LED component. For more information on thermal management of XLamp LEDs, please refer to the Thermal Management application note. For CXB soldering recommendations and more information on thermal interface materials (TIM), LES temperature measurement, and connection methods, please refer to the XLamp CX Family LEDs soldering and handling document. The CX Family LED Design Guide provides basic information on the requirements to use XLamp CXB LEDs successfully in luminaire designs.

To keep the CXB1310 LED at or below the maximum rated Tc, the case to ambient temperature thermal resistance (R_c-a) must be at or below the maximum R_c-a value shown on the following graphs, depending on the operating environment. The y-axis in the graph is a base 10 logarithmic scale.

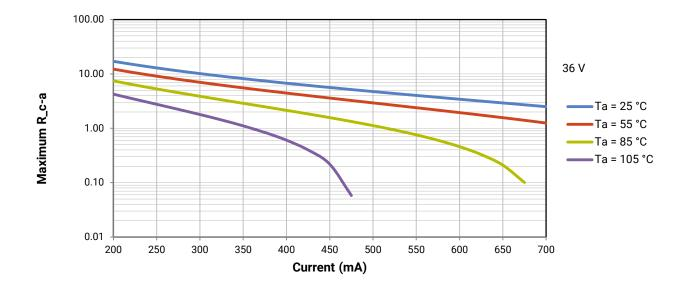
R_j-c Tc R_tim R_hs Ta Ta







THERMAL DESIGN - CONTINUED



NOTES

Measurements

The luminous flux, radiant power, chromaticity, forward voltage and CRI measurements in this document are binning specifications only and solely represent product measurements as of the date of shipment. These measurements will change over time based on a number of factors that are not within Cree LED's control and are not intended or provided as operational specifications for the products. Calculated values are provided for informational purposes only and are not intended or provided as specifications.

Pre-Release Qualification Testing

Please read the LED Reliability Overview for details of the qualification process Cree LED applies to ensure long-term reliability for XLamp LEDs and details of Cree LED's pre-release qualification testing for XLamp LEDs.

Lumen Maintenance

Cree LED now uses standardized IES LM-80-08 and TM-21-11 methods for collecting long-term data and extrapolating LED lumen maintenance. For information on the specific LM-80 data sets available for this LED, refer to the public LM-80 results document.

Please read the Long-Term Lumen Maintenance application note for more details on Cree LED's lumen maintenance testing and forecasting. Please read the Thermal Management application note for details on how thermal design, ambient temperature, and drive current affect the LED junction temperature.

RoHS Compliance

The levels of RoHS restricted materials in this product are below the maximum concentration values (also referred to as the threshold limits) permitted for such substances, or are used in an exempted application, in accordance with EU Directive 2011/65/EC (RoHS2), as implemented January 2, 2013. RoHS Declarations for this product can be obtained from your Cree LED representative or from the Product Ecology section of the Cree LED website.

REACH Compliance

REACH substances of very high concern (SVHCs) information is available for this product. Since the European Chemical Agency (ECHA) has published notice of their intent to frequently revise the SVHC listing for the foreseeable future, please contact a Cree LED representative to insure you get the most up-to-date REACH Declaration. REACH banned substance information (REACH Article 67) is also available upon request.

UL® Recognized Component

This product meets the requirements to be considered a UL Recognized Component with Level 4 enclosure consideration. The LED package or a portion thereof has been investigated as a fire and electrical enclosure per ANSI/UL 8750.

Vision Advisory

WARNING: Do not look at an exposed lamp in operation. Eye injury can result. For more information about LEDs and eye safety, please refer to the LED Eye Safety application note.

PACKAGING

CXB1310 LEDs are packaged in trays of 20. Five trays are sealed in an anti-static bag and placed inside a carton, for a total of 100 LEDs per carton. Each carton contains 100 LEDs from the same performance bin.

