

CLYBB-FKA: PLCC6 3 in 1 SMD LED



PRODUCT DESCRIPTION

This SMD LED features an IPx8 water resistant rating in a PLCC6 package. These high performance tricolor SMT LEDs are designed to work in a wide range of applications. A wide viewing angle and high brightness make these LEDs suitable for outdoor and full color video signage applications.

The encapsulation resin contains UV inhibitors to minimize the effects of long-term exposure to direct sunlight, resulting in stable light output over the life of the LED. This PLCC6 package has an increased package height to ease in the manufacturing process.

FEATURES

- Size (mm): 2.8 x 2.8 x 2.3
- Dominant Wavelength Red (619 - 624nm)
 Green (520 - 535nm)
 Blue (460 - 475nm)
- Luminous Intensity (mcd) Red (280 - 560) Green (560 - 1120) Blue (101 - 202)
- Water-Resistant (IPx8)*
- Moisture Sensitivity Level: 5a
- Lead-Free
- RoHS Compliant

APPLICATIONS

- Outdoor Full-Color Video Screen
- Decorative Lighting
- Amusement

*: This part is tested under the condition of assembling it on a PCB with isolating the electrical path by silicone.

The leads area of the LED is not IPx8 rated and it's required to insulate for moisture by customer in outdoor application.

Cree LED / 4400 Silicon Drive / Durham, NC 27703 USA / +1.919.313.5330 / www.cree-led.com

1

ABSOLUTE MAXIMUM RATINGS (T_A = 25°C)

like was	Symbol		11-34			
ltems		R	G	В	Unit	
Forward Current Note 1	l _F	50	mA			
Peak Forward Current Note 2	I _{FP}	200	100	100	mA	
Reverse Voltage	V _R	5	5 5 5			
Power Dissipation	P _D	130 119 72		mW		
Operation Temperature	T _{opr}	-40 ~ +85 °C				
Storage Temperature	T _{stg}	-40 ~ +100 °C				
Junction Temperature	Tj	110	°C			
Junction/ambient 1 chip on	R _{THJA}	440 480 420		°C/W		
Junction/solder point 1 chip on	R _{THJS}	180 230 200		°C/W		
Electrostatic Discharge Classification(MIL-STD-883E)	ESD	1000V				

Note:

1. Single-color light

2. Pulse width ≤ 0.1 msec, duty $\leq 1/10$.

TYPICAL ELECTRICAL & OPTICAL CHARACTERISTICS ($T_A = 25^{\circ}C$)

Characteristics	Condition	Symbol		Unit				
	Condition		R	G	В	onit		
Dominant Wavelength	I _F = 15mA(R) I _F = 10mA(G) I _F = 10mA(B)	λ_{dom}	619~624	520~535	460~475	nm		
Spectral bandwidth at 50% $\mathrm{I_{REL}}$ max	I _F = 15mA(R) I _F = 10mA(G) I _F = 10mA(B)	Δλ	24	38	28	nm		
Family (alternative)	$I_{F} = 15mA(R)$	V _{F(avg)}	2.1	2.7	3.0	V		
Forward Voltage	$I_{F}^{i} = 10mA(G)$ $I_{F}^{i} = 10mA(B)$	V _{F(max)}	2.6	3.4	3.6	V		
	$I_{F} = 15mA(R)$	I _{V(min)}	280	560	101	mcd		
Luminous Intensity	$I_{F}^{i} = 10mA(G)$ $I_{F}^{i} = 10mA(B)$	I _{V(avg)}	420	730	135	mcd		
Luminous Intensity(Reference)	I _F = 20mA(R/G/B)	I _{V(avg)}	550	1220	245	mcd		
Reverse Current (max)	V _R = 5 V	I _R	10	10	10	μA		

* Continuous reverse voltage can cause LED damage.

INTENSITY BIN LIMIT

	Red (15 mA)		Green (10 mA) Blue (10 mA))		
Bin Code	Min.(mcd)	Max.(mcd)	Bin Code Min.(mcd) Max.(Max.(mcd)	Bin Code	Min.(mcd)	Max.(mcd)
G	280	355	К	560	710	D	140	180
fg	318	403	np	635	805	9a	160	202
Н	355	450	М	710	900	E	180	224
hj	403	505	qr	805	1010	bc	202	252
J	450	560	N	900	1120	F	224	280

* Tolerance of measurement of luminous intensity is ±10%.

COLOR BIN LIMIT

	Red (15 mA)		Green (10 mA)			Blue (10 mA)			
Bin Code	Min.(nm)	Max.(nm)	Bin Code	Min.(nm)	Max.(nm)	Bin Code	Min.(nm)	Max.(nm)	
RB	619	624	G7	520	525	B4	465	470	
			G23	522.5	527.5	B45	467.5	472.5	
			G8	525	530	B5	470	475	
			G45	527.5	532.5				
			G9	530	535				

* Tolerance of measurement of dominant wavelength is ±1 nm.

ORDER CODE TABLE

	Color	Luminous In	Dominant Wavelength (nm)					
Kit Number		Min.	Max.	Color Bin	Min.(nm)	Color Bin	Max. (nm)	Package
	Red	280	280 560		619	RB	624	Reel
CLYBB-FKA-CGJKN569aBB79453	Green	560	1120	G7	520	G9	535	Reel
	Blue	101	202	B4	465	B5	475	Reel
	Red	Any 1 Intensity bin from G(280) - J(560)		RB	619	RB	624	Reel
CLYBB-FKA-CG1K1561BB7C4S3	Green	Any 1 Intensity bin from K(560) - N(1120)		Any 1 hue bin from G7(520)-G9(535)				Reel
	Blue	Any 1 Inten 56(101)	Any 1 hue bin from B4(465)-B5(475)				Reel	
	Red Any 1 Intensity bin from H(355) - J(560)			RB 619 RB 624			Reel	
CLYBB-FKA-CH1np1C1BB7C4S3	Green	Any 1 Intensity bin from np(635) - N(1120)		Any 1 hue bin from G7(520)-G9(535)				Reel
	Blue	Any 1 Intensity bin from C(112) - 9a(202)		Any 1 hue bin from B4(465)-B5(475)				Reel

Notes:

• The above kit numbers represent order codes that include multiple intensity-bin and color-bin codes. Only one intensity-bin code and one color-bin code will be shipped on each bulk. Single intensity-bin code and single color-bin codes will not be orderable.

· Please refer to the HB LED Lamp Reliability Test Standards document for reliability test conditions.

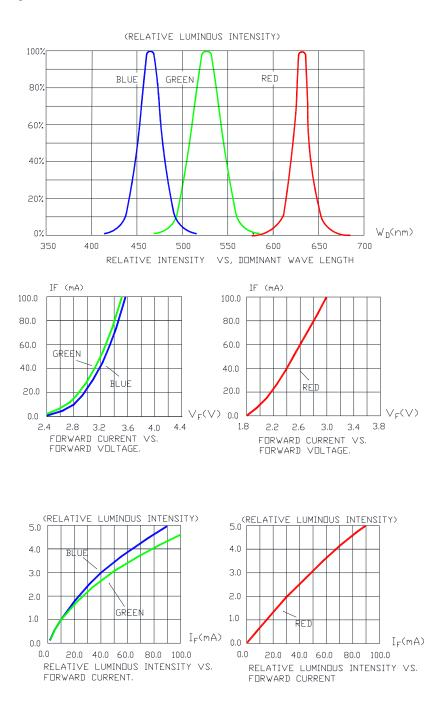
Please refer to the HB LED Lamp Soldering & Handling document for information about how to use this LED product safely.

4



GRAPHS

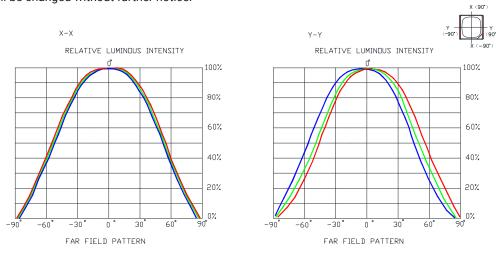
The data below are collected from statistical figures that do not necessarily correspond to the actual parameters of each single LED. Hence, these data will be changed without further notice.



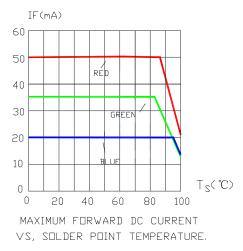


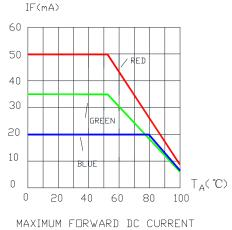
GRAPHS

The data below are collected from statistical figures that do not necessarily correspond to the actual parameters of each single LED. Hence, these data will be changed without further notice.



FAR FIELD PATTERN



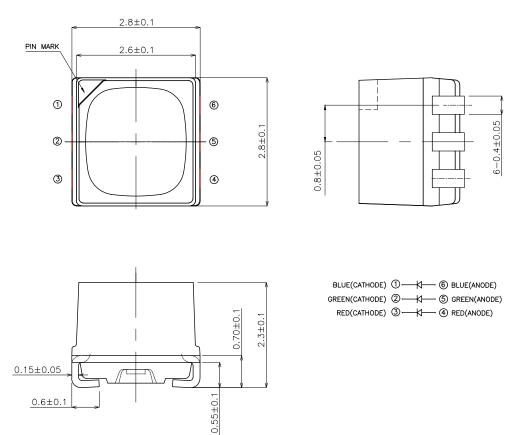


VS, AMBIENT TEMPERATURE.

MECHANICAL DIMENSIONS

All dimensions are in mm.

Tolerance of measurement of the dimension is ±0.1.



NOTES

RoHS Compliance

The levels of RoHS restricted materials in this product are below the maximum concentration values (also referred to as the threshold limits) permitted for such substances, or are used in an exempted application, in accordance with EU Directive 2011/65/EC (RoHS2), as implemented January 2, 2013. RoHS Declarations for this product can be obtained from your Cree LED representative or from the Product Ecology section of the Cree LED website.

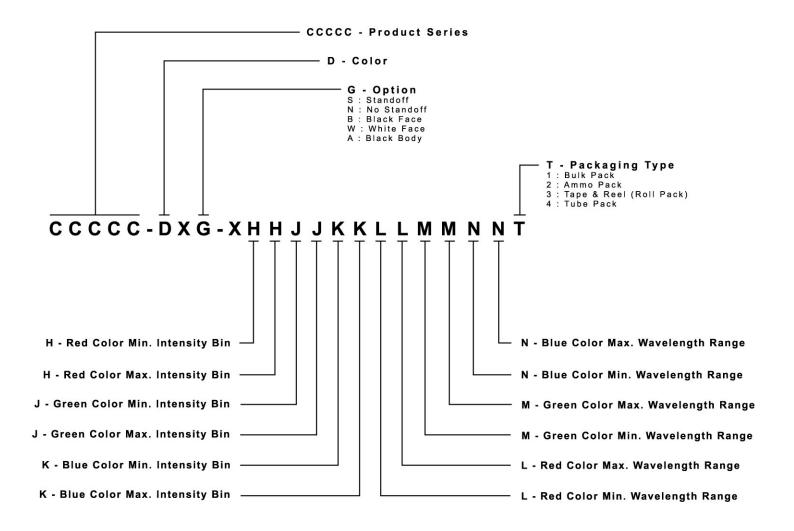
Vision Advisory

WARNING: Do not look at an exposed lamp in operation. Eye injury can result.

KIT NUMBER SYSTEM

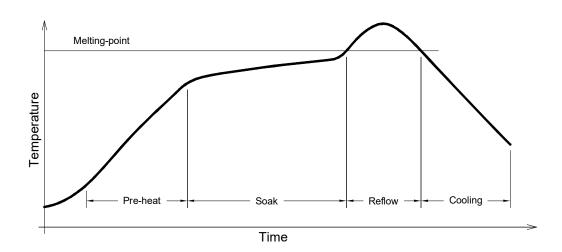
Cree LED lamps are tested and sorted into performance bins. A bin is specified by ranges of color, forward voltage, and brightness.

Cree LEDs are sold by order codes in combinations of bins called kits. Order codes are configured in the following manner:



REFLOW SOLDERING

- The CLYBB-FKA is rated as a MSL 5a product.
- The recommended floor life out of bag is 24hrs.
- The temperature profile is as below

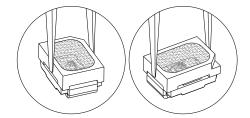


Use only with CLYBB-FKA

Solder					
Average ramp-up rate = 4°C/s max					
Preheat temperature = 150°C ~200°C					
Preheat time = 120s max					
Ramp-down rate = 6°C/s max					
Peak temperature = 235°C max					
Time within 5°C of actual Peak Temperature = 10s max					
Duration above 217°C is 45s max					

NOTES

- The packaging sizes of these SMD products are very small and the resin is still soft after solidification. Users are required to handle with care. Never touch the resin surface of SMD products.
- To avoid damaging the product's surface and interior device, it is recommended to choose a special nozzle to pick up the SMD products during the process of SMT production. If handling is necessary, take special care when picking up these products. The following method is necessary:





PACKAGING

- The boxes are not water resistant and they must be kept away from water and moisture.
- The LEDs are packed in cardboard boxes after packaging in normal or anti-electrostatic bags.
- Cardboard boxes will be used to protect the LEDs from mechanical shocks during transportation.
- The reel pack is applied in SMD LED.
- Max 6500 pcs per reel.

