


C503D-WAN: 5-mm Round White LED



PRODUCT DESCRIPTION

Round LEDs offer superior light output • for excellent readability in sunlight and dependable performance. They provide • extremely stable light output over long periods of time.

These lamps are made with an advanced optical grade epoxy offering superior high temperature and high moisture resistance performance in lighting and illumination applications.

FEATURES

- Size (mm): 5
- Color Temperatures:
 Cool White:
 Min . (4600K) / Typical (9000K)
- Luminous Intensity (mcd)
 C503D-WAN:(28200-64600)
- Viewing angles: 15°: C503D-WAN
- · Lead Free
- · RoHS Compliant

APPLICATIONS

- Torch
- Channel Letter
- · Retail Display Lighting



ABSOLUTE MAXIMUM RATINGS ($T_A = 25$ °C)

Items	Symbol	Absolute Maximum Rating	Unit	
Forward Current	l _F	30	mA	
Peak Forward Current Note 1	I _{FP}	100	mA	
Reverse Voltage	V_{R}	5	V	
Power Dissipation	$P_{\scriptscriptstyle D}$	120	mW	
Operation Temperature	T_{opr}	-40 ~ + 95	°C	
Storage Temperature	T_{stg}	-40 ~ +100	°C	
Lead Soldering Temperature	T_{sol}	Max. 260°C for 3 sec. max. (3 mm from the base of the epoxy bulb)		

Note:

1. Pulse width ≤0.1 msec, duty ≤1/10.

TYPICAL ELECTRICAL & OPTICAL CHARACTERISTICS ($T_A = 25$ °C)

Characteristics	Symbol	Condition	Unit	Minimum	Typical	Maximum
Forward Voltage	V _F	I _F = 20 mA	V		3.2	4.0
Reverse Current	I _R	V _R = 5 V	μA			100
Luminous Intensity	I _v	I _F = 20 mA	mcd	28200	48000	
Chromaticity	х	I _F = 20 mA			0.2895	
Coordinates	у	I _F = 20 mA			0.2905	
50% Power Angle	201/2	I _F = 20 mA	deg		15	

^{*} Continuous reverse voltage can cause LED damage.



INTENSITY BIN LIMIT

Cool White (20 mA) - C503D-WAN					
Bin Code	Min.(mcd) Max.(mcd)				
Cb	28200	32900			
Da	32900	39500			
Db	39500	46100			
Ea	46100	55350			
Eb	55350	64600			

* Tolerance of measurement of luminous intensity is ±15%

VOLTAGE BIN LIMIT

Cool White (20 mA) - C503D-WAN					
Bin Code	Min. (V)	Max. (V)			
27	2.8	3.0			
28	3.0	3.2			
29	3.2	3.4			
2a	3.4	3.6			
2b	3.6	3.8			
2c	3.8	4.0			

* Tolerance of measurement of voltage is ±0.05V



COLOR BIN LIMIT

Cool White (20 mA) - C503D-WAN

3001 11 11	of White (20 ma) - C303D-WAIN			
Bin Code	Sub-bin	х	у	
		0.2545	0.2480	
	14/	0.2633	0.2410	
	Wa	0.2545	0.2245	
		0.2450	0.2290	
		0.2633	0.2410	
	\A/I-	0.2720	0.2340	
	Wb	0.2640	0.2200	
14/4		0.2545	0.2245	
W1		0.2545	0.2480	
	14/	0.2640	0.2670	
	Wc	0.2720	0.2575	
		0.2633	0.2410	
		0.2633	0.2410	
	14/1	0.2720	0.2575	
	Wd	0.2800	0.2480	
		0.2720	0.2340	
		0.2640	0.2670	
	\A/a	0.2735	0.2860	
	We	0.2808	0.2740	
		0.2720	0.2575	
		0.2720	0.2575	
	Wf	0.2808	0.2740	
	VVI	0.2880	0.2620	
W2		0.2800	0.2480	
VVZ		0.2735	0.2860	
	\\/	0.2830	0.3050	
	Wg	0.2895	0.2905	
		0.2808	0.2740	
		0.2808	0.2740	
	Wh	0.2895	0.2905	
	vvn	0.2960	0.2760	
		0.2880	0.2620	

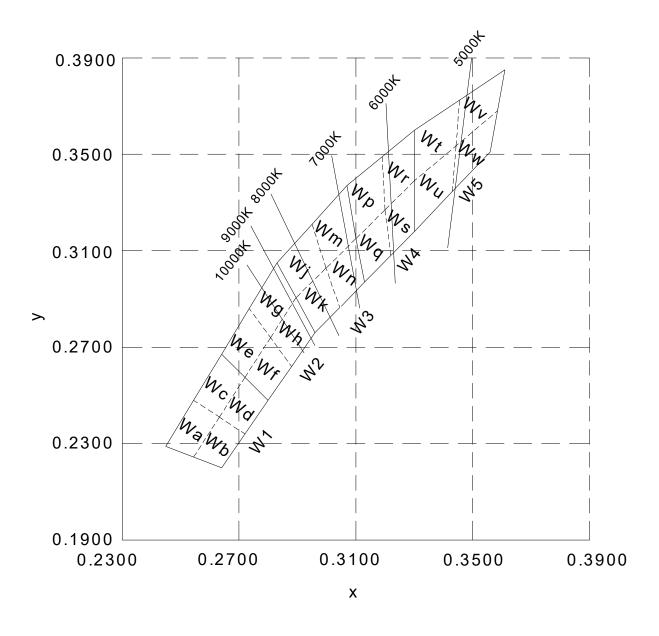
Bin	Sub-bin	x	у
Code	Sub-bill	^	y
		0.2830	0.3050
	Wj	0.2950	0.3210
	٧٧٦	0.2998	0.3028
		0.2895	0.2905
		0.2895	0.2905
	Wk	0.2998	0.3028
	VVIC	0.3045	0.2865
W3		0.2960	0.2760
VVS		0.2950	0.3210
	Wm	0.3070	0.3370
	VVIII	0.3100	0.3150
		0.2998	0.3028
	Wn	0.2998	0.3028
		0.3100	0.3150
		0.3130	0.2970
		0.3045	0.2865
		0.3070	0.3370
		0.3185	0.3485
	Wp	0.3200	0.3270
		0.3100	0.3150
		0.3100	0.3150
		0.3200	0.3270
	Wq	0.3215	0.3075
14/4		0.3130	0.2970
W4		0.3185	0.3485
	14/	0.3300	0.3600
	Wr	0.3300	0.3390
		0.3200	0.3270
		0.3200	0.3270
	14/	0.3300	0.3390
	Ws	0.3300	0.3180
		0.3215	0.3075

Bin Code	Sub-bin	x	У	
	Wt	0.3300	0.3600	
		0.3455	0.3725	
	VVI	0.3443	0.3535	
		0.3300	0.3390	
	Wu	0.3300	0.3390	
		0.3443	0.3535	
		0.3430	0.3345	
W5		0.3300	0.3180	
VVO	Wv	0.3455	0.3725	
		0.3610	0.3850	
		0.3585	0.3680	
		0.3443	0.3535	
		0.3443	0.3535	
	Ww	0.3585	0.3680	
	VVVV	0.3560	0.3510	
			0.3345	

* Tolerance of measurement of the color coordinates is ±0.01



CIE CHROMATICITY DIAGRAM





ORDER CODE TABLE

Color	l/ia Niumban	Luminous Intensity (mcd)		Color Bin Code	Dookono	
Color	Angle Angle	Kit Number	Min.	Max.	Color Bill Code	Package
	te 15°	C503D-WAN-CCbEb151	28200	64600	W1,W2,W3,W4,W5	Bulk
0 1) \(\lambda \) - 1		C503D-WAN-CCbEb231	28200	64600	W2,W3	Bulk
Cool White		C503D-WAN-CCbEb152	28200	64600	W1,W2,W3,W4,W5	Ammo
		C503D-WAN-CCbEb232	28200	64600	W2,W3	Ammo

Notes:

- The above kit numbers represent order codes that include multiple intensity-bin and color-bin codes. Only one intensity-bin code and one color-bin code will be shipped on each bulk. Single intensity-bin code and single color-bin codes will not be orderable.
- · Please refer to the HB LED Lamp Reliability Test Standards document for reliability test conditions.
- Please refer to the HB LED Lamp Soldering & Handling document for information about how to use this LED product safely.



GRAPHS

The data below are collected from statistical figures that do not necessarily correspond to the actual parameters of each single LED. Hence, these data will be changed without further notice.

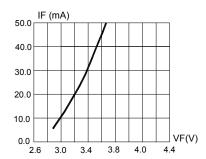


FIG.1 FORWARD CURRENT VS. FORWARD VOLTAGE.

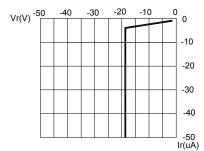
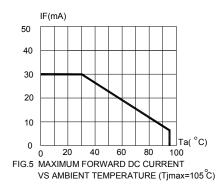


FIG.3 REVERSE CURRENT VS. REVERSE VOLTAGE.



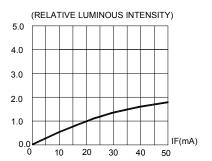


FIG.2 RELATIVE LUMINOUS INTENSITY VS. FORWARD CURRENT

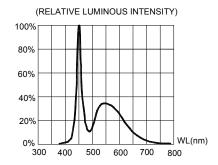
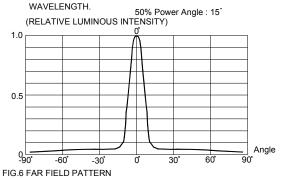


FIG.4 RELATIVE LUMINOUS INTENSITY VS.



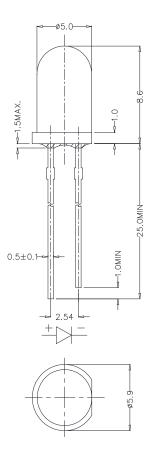


MECHANICAL DIMENSIONS

All dimensions are in mm. Tolerance is ±0.25 mm unless otherwise noted.

An epoxy meniscus may extend about 1.5 mm down the leads.

Burr around bottom of epoxy may be 0.5 mm max.



NOTES

RoHS Compliance

The levels of RoHS restricted materials in this product are below the maximum concentration values (also referred to as the threshold limits) permitted for such substances, or are used in an exempted application, in accordance with EU Directive 2011/65/EC (RoHS2), as implemented January 2, 2013. RoHS Declarations for this product can be obtained from your Cree LED representative or from the Product Ecology section of the Cree LED website.

Vision Advisory

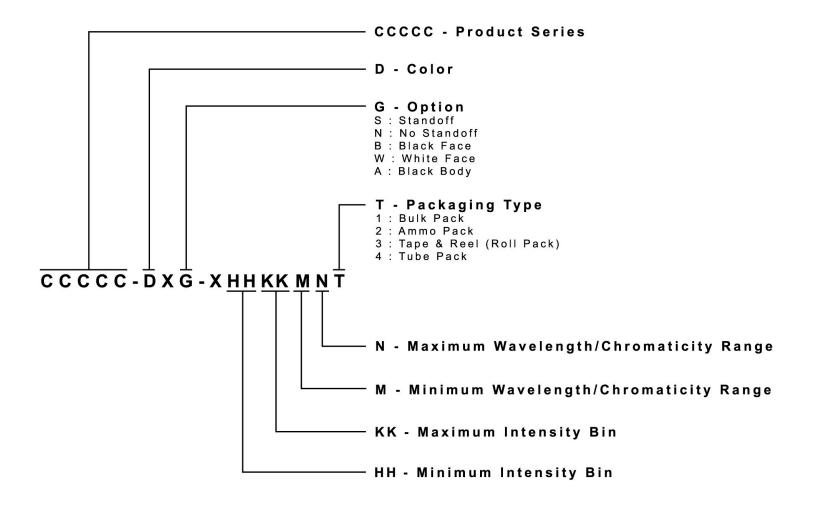
WARNING: Do not look at an exposed lamp in operation. Eye injury can result.



KIT NUMBER SYSTEM

Cree LED lamps are tested and sorted into performance bins. A bin is specified by ranges of color, forward voltage, and brightness. Sorted LEDs are packaged for shipping in various convenient options.

Cree LEDs are sold by order codes in combinations of bins called kits. Order codes are configured in the following manner:



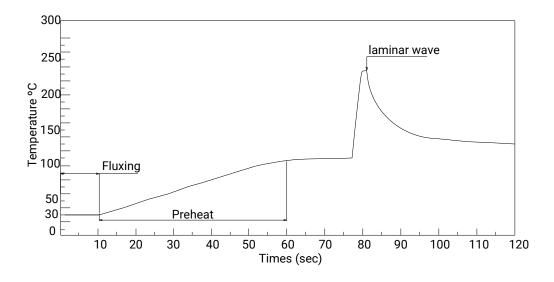


SOLDERING GUIDELINES

The LED soldering specification is shown below(suitable for both leaded solder & lead-free solder):

Manual Soldering		Solder Dipping		
Soldering iron	35 W max	Preheat	110 °C max	
Temperature 300 °C max	200 00	Preheat time	60 seconds max	
	300 °C max	Solder-bath temperature	260 °C Max	
Soldering time	3 seconds max	Dipping time	5 seconds max	
Position	Not less than 3 mm from the base of the package.	Position	Not less than 3 mm from the base of the package.	

- Manual soldering onto the PCB is not recommended because soldering time is uncontrollable.
- · The recommended wave soldering is as below:



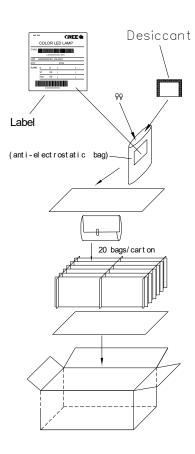
- · Do not apply any stress to the LED package, particularly when heated.
- · Only bottom preheat is suggested & should not preheat on top in order to reduce thermal stress experienced by the LEDs.
- The LEDs must not be re used once they have been extracted from PCB.
- After soldering the LEDs, the package should be protected from mechanical shock or vibration until the LEDs have reached 40 °C or below.
- Precautions must be taken as mechanical stress on the LEDs may be caused by PCB warpage or from the clinching and cutting of the LED leads.
- · When it is necessary to clam the LEDs during soldering, it is important to ensure no mechanical stress is exerted on the LEDs.
- · Cut the LED lead at normal room temperature. Lead cutting at high temperature may cause failure of the LEDs.
- · Please refer to the HB LED Lamp Soldering & Handling document for information about how to use this LED product safely.



PACKAGING

- · The LEDs are packed in cardboard boxes after packaging in normal or anti-electrostatic bags.
- · Cardboard boxes will be used to protect the LEDs from mechanical shock during transportation.
- The boxes are not water resistant, and they must be kept away from water and moisture.
- Max 500 pcs per bulk and Max 2500 pcs per ammo.

Bulk Pack Packaging Type:



Ammo Pack Packaging Type:

