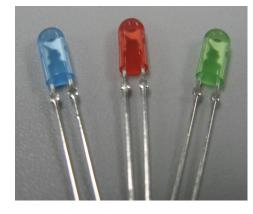
Screen Master[®] 4-mm Oval LEDs: C4SMB-RGY/GGY/BGY



PRODUCT DESCRIPTION

 These oval LEDs are specifically designed •
 for full-color video screens, digital billboards and passenger-information signs. The oval- •
 shaped radiation pattern and high luminous intensity ensure that these devices are excellent for bright sunlight or low power consumption outdoor applications.

These lamps are made with an advanced optical-grade epoxy that offers superior high-temperature and high-moistureresistance performance in outdoor signal and sign applications.The encapsulation resin contains anti-UV material in order to reduce the effects of long-term exposure to direct sunlight.

FEATURES

- Size (mm): 4
- Color and Typical Dominant Wavelength: Red (621nm) Green(524nm) Blue(470nm)
- Luminous Intensity (mcd)
 C4SMB-RGY: (1976-4600)@20mA
 C4SMB-GGY: (5020-12000)@20mA
 C4SMB-BGY: (934-2130)@20mA
- Lead Free
- RoHS Compliant

APPLICATIONS

- Electronic Signs & Signals (ESS)
- Full Color Video Screen
- Digital Billboards
- Motorway Signs
- Variable Message Sign (VMS)
- Advertising Signs
- Petrol Signs

Cree LED / 4001 E. Hwy. 54, Suite 2000 / Durham, NC 27709 USA / +1.919.313.5330 / www.cree-led.com

ABSOLUTE MAXIMUM RATINGS (T_A = 25°C)

Items	Symbol	Absolute Ma	Unit	
		Red	Blue and Green	
Forward Current	l _F	50 Note1	35	mA
Peak Forward Current Note2	I _{FP}	200	100	mA
Reverse Voltage	V _R	5	5	V
Power Dissipation	P _D	130	140	mW
Operation Temperature	T _{opr}	-40 ~	~ +95	°C
Storage Temperature	T _{stg}	-40 ~	· +100	°C
Lead Soldering Temperature	T _{sol}	(3 m	Max. 260°C for 3 sec. max. nm from the base of the epoxy bulb)	
Electrostatic Discharge Classification (MIL-STD-883E)	ESD	Class 2		

Note:

1. For long term performance the drive currents between 10mA and 30mA are recommended. Please contact Cree LED sales representative for more information on recommended drive conditions.

2. Pulse width ≤ 0.1 msec, duty $\leq 1/10$.

TYPICAL ELECTRICAL & OPTICAL CHARACTERISTICS ($T_A = 25^{\circ}C$)

Characteristics	Color	Symbol	Condition	Unit	Minimum	Typical	Maximum
	Red	V _F	I _F = 20 mA	V		2.0	2.6
Forward Voltage	Green	V _F	I _F = 20 mA	V		3.0	3.8
	Blue	V _F	I _F = 20 mA	V		3.2	3.8
Deveree Ourrent	Red	I _R	V _R = 5 V	μA			100
Reverse Current	Blue/Green	I _R	V _R = 5 V	μA			100
	Red	λ _D	I _F = 20 mA	nm	619	621	624
Dominant Wavelength	Green	$\lambda_{\rm D}$	I _F = 20 mA	nm	520	524	540
	Blue	$\lambda_{\rm D}$	I _F = 20 mA	nm	460	470	475
Luminous Intensity	Red	I _v	I _F = 20 mA	mcd	1976	2800	
	Green	l _v	I _F = 20 mA	mcd	5020	7500	
	Blue	I_{v}	I _F = 20 mA	mcd	934	1400	

* Continuous reverse voltage can cause LED damage.

Max.(mcd)

1017

1100

1205

1310 1415

1520

1672

1824

1976

2130

Red (20 mA) - C4SMB-RGY Green (20 mA) - C4SMB-GGY Blue (20 mA) - C4SMB-BGY Bin Code Min.(mcd) Max.(mcd) **Bin Code** Min.(mcd) Max.(mcd) Bin Code Min.(mcd) U4 1976 2130 Х3 5020 5440 S3 934 V1 2130 5440 2347 Χ4 5860 S4 1017 V2 2347 2564 Y1 5860 6445 T1 1100 7030 1205 V3 2564 2781 Y2 6445 T2 V4 2781 3000 Υ3 7030 7615 Т3 1310 3000 7615 8200 W1 3295 Y4 Τ4 1415 3295 3590 Z1 8200 9150 U1 1520 W2 3590 9150 10100 W3 3885 Z2 U2 1672 W4 3885 10100 11050 4180 Ζ3 U3 1824 X1 4180 4600 Ζ4 11050 12000 U4 1976

INTENSITY BIN LIMIT

* Tolerance of measurement of luminous intensity is ±15%

COLOR BIN LIMIT

Red (20 mA) - C4SMB-RGY			Green (20 mA) - C4SMB-GGY			Blue (20 mA) - C4SMB-BGY			
Bin Code	Min.(nm)	Max.(nm)	Bin Code	Min.(nm)	Max.(nm)	Bin Code	Min.(nm)	Max.(nm)	
RB	619	624	G7	520	525	B3	460	465	
			G23	522.5	527.5	B23	462.5	467.5	
			G8	525	530	B4	465	470	
			G45	527.5	532.5	B45	467.5	472.5	
			G9	530	535	В5	470	475	
			G67	532.5	537.5				
			Ga	535	540				

* Tolerance of measurement of dominant wavelength is ±1 nm.

ORDER CODE TABLE

C4SMB-RGY

Color Kit Number		Luminous Intensity (mcd)			Package			
Color	Kit Nulliber	Min.	Max.	Color Bin	Min. (nm)	Color Bin	Max. (nm)	Раскауе
Red	C4SMB-RGY-CU4X1BB1	1976	4600	RB	619	RB	624	Bulk
Red	C4SMB-RGY-CV14QBB1	Any 4 consecutive sub-bins: V1(2130) - W2(3590)		RB	619	RB	624	Bulk
Red	C4SMB-RGY-CV24QBB1	Any 4 consecutive sub-bins: V2(2347) - W3(3885)		RB	619	RB	624	Bulk
Red	C4SMB-RGY-CU4X1BB2	1976	4600	RB	619	RB	624	Ammo
Red	C4SMB-RGY-CV14QBB2	Any 4 consecutive sub-bins: V1(2130) - W2(3590)		RB	619	RB	624	Ammo
Red	C4SMB-RGY-CV24QBB2	Any 4 consecutive sub-bi	ins: V2(2347) - W3(3885)	RB	619	RB	624	Ammo

C4SMB-GGY

Color	Kit Number	Luminous Intensity (mcd) Min. Max.			Package			
Color	Kit Number			Color Bin Min. (nm) Color Bin Max.		Max. (nm)	Tuckage	
Green	C4SMB-GGY-CX3Z47a1	5020	12000	G7	520	Ga	540	Bulk
Green	C4SMB-GGY-CX44Q7D1	Any 4 consecutive sub-bi	ns: X4(5440) - Z1(9150)	Any 1	color bin from	G7 (520) to Ga	(540)	Bulk
Green	C4SMB-GGY-CX44Q7S1	Any 4 consecutive sub-bi	ns: X4(5440) - Z1(9150)	Any 1	Bulk			
Green	C4SMB-GGY-CX44Q8C1	Any 4 consecutive sub-bi	ns: X4(5440) - Z1(9150)	Any 1	Bulk			
Green	C4SMB-GGY-CY14Q7D1	Any 4 consecutive sub-bins: Y1(5860) - Z2(10100)		Any 1	Bulk			
Green	C4SMB-GGY-CY14Q7S1	Any 4 consecutive sub-bins: Y1(5860) - Z2(10100)		Any 1	Bulk			
Green	C4SMB-GGY-CY14Q8C1	Any 4 consecutive sub-bir	ns: Y1(5860) - Z2(10100)	Any 1	Bulk			
Green	C4SMB-GGY-CX3Z47a2	5020	12000	G7	520	Ga	540	Ammo
Green	C4SMB-GGY-CX44Q7D2	Any 4 consecutive sub-bi	ns: X4(5440) - Z1(9150)	Any 1	Ammo			
Green	C4SMB-GGY-CX44Q7S2	Any 4 consecutive sub-bi	ns: X4(5440) - Z1(9150)	Any 1 color bin from G7 (520) to G8 (530)				Ammo
Green	C4SMB-GGY-CX44Q8C2	Any 4 consecutive sub-bins: X4(5440) - Z1(9150)		Any 1 color bin from G8 (525) to Ga (540)				Ammo
Green	C4SMB-GGY-CY14Q7D2	Any 4 consecutive sub-bir	Any 1	Ammo				
Green	C4SMB-GGY-CY14Q7S2	Any 4 consecutive sub-bins: Y1(5860) - Z2(10100)		Any 1 color bin from G7 (520) to G8 (530)				Ammo
Green	C4SMB-GGY-CY14Q8C2	Any 4 consecutive sub-bir	ns: Y1(5860) - Z2(10100)	Any 1	color bin from	G8 (525) to Ga	(540)	Ammo

Notes:

- The above kit numbers represent order codes that include multiple intensity-bin and color-bin codes. Only one intensity-sub-bin code and one colorbin code will be shipped on each reel. Selected single intensity-bin, single color-bin codes will be orderable in certain quantities. For example, any four consecutive sub-bins from X4 to Z1 mean only one intensity bin with four sub-bins of the following brightness ranges (X4-Y3, Y1-Y4, Y2-Z1) will be shipped by Cree LED. For example, any one-color bin from G7 to Ga means only one color bin (G7 or G23 or G8 or G45 or G9 or G67 or Ga) will be shipped by Cree LED.
- Please refer to the HB LED Lamp Reliability Test Standards document for reliability test conditions.
- Please refer to the HB LED Lamp Soldering & Handling document for information about how to use this LED product safely.

ORDER CODE TABLE

C4SMB-BGY

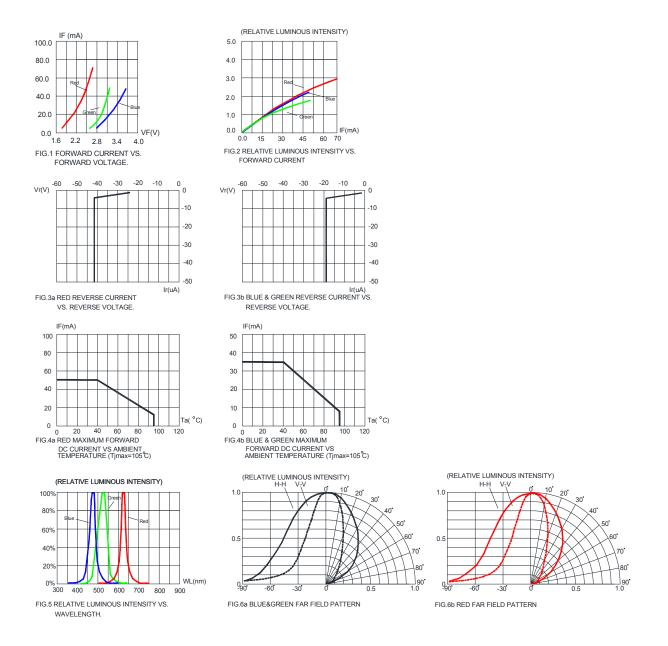
Color	Kit Number	Luminous Inte	Luminous Intensity (mcd)		Dominant Wavelength				
Color	Kit Number	Min.	Max.	Color Bin	Min. (nm)	Color Bin	Max. (nm)	Package	
Blue	C4SMB-BGY-CS3U4351	934	2130	B3	460	В5	475	Bulk	
Blue	C4SMB-BGY-CS44Q3C1	Any 4 consecutive sub-bi	ns: S4(1017) - U1(1672)	Any 1	Bulk				
Blue	C4SMB-BGY-CS44Q3S1	Any 4 consecutive sub-b	ins:S4(1017) - U1(1672)	Any 1	color bin from	B3 (460) to B4	(470)	Bulk	
Blue	C4SMB-BGY-CS44Q4S1	Any 4 consecutive sub-bi	ins: S4(1017) - U1(1672)	Any 1	color bin from	B4 (465) to B5	(475)	Bulk	
Blue	C4SMB-BGY-CT24Q3C1	Any 4 consecutive sub-bi	ins: T2(1205) - U3(1976)	Any 1	Bulk				
Blue	C4SMB-BGY-CT24Q3S1	Any 4 consecutive sub-bi	Any 4 consecutive sub-bins: T2(1205) - U3(1976)		Any 1 color bin from B3 (460) to B4 (470)				
Blue	C4SMB-BGY-CT24Q4S1	Any 4 consecutive sub-bi	ins: T2(1205) - U3(1976)	Any 1	Bulk				
Blue	C4SMB-BGY-CS3U4352	934	2130	G7	520	Ga	540	Ammo	
Blue	C4SMB-BGY-CS44Q3C2	Any 4 consecutive sub-bi	ins: S4(1017) - U1(1672)	Any 1	Ammo				
Blue	C4SMB-BGY-CS44Q3S2	Any 4 consecutive sub-b	ins:S4(1017) - U1(1672)	Any 1 color bin from B3 (460) to B4 (470)				Ammo	
Blue	C4SMB-BGY-CS44Q4S2	Any 4 consecutive sub-bins: S4(1017) - U1(1672)		Any 1 color bin from B4 (465) to B5 (475)			(475)	Ammo	
Blue	C4SMB-BGY-CT24Q3C2	Any 4 consecutive sub-bins: T2(1205) - U3(1976)		Any 1 color bin from B3 (460) to B5 (475)			(475)	Ammo	
Blue	C4SMB-BGY-CT24Q3S2	Any 4 consecutive sub-bi	ins: T2(1205) - U3(1976)	Any 1 color bin from B3 (460) to B4 (470)			(470)	Ammo	
Blue	C4SMB-BGY-CT24Q4S2	Any 4 consecutive sub-bi	ns: T2(1205) - U3(1976)	Any 1	color bin from	B4 (465) to B5	(475)	Ammo	

Notes:

- The above kit numbers represent order codes that include multiple intensity-bin and color-bin codes. Only one intensity-sub-bin code and one colorbin code will be shipped on each reel. Selected single intensity-bin, single color-bin codes will be orderable in certain quantities. For example, any four consecutive sub-bins from X4 to Z1 mean only one intensity bin with four sub-bins of the following brightness ranges (X4-Y3, Y1-Y4, Y2-Z1) will be shipped by Cree LED. For example, any one-color bin from G7 to Ga means only one color bin (G7 or G23 or G8 or G45 or G9 or G67 or Ga) will be shipped by Cree LED.
- Please refer to the HB LED Lamp Reliability Test Standards document for reliability test conditions.
- · Please refer to the HB LED Lamp Soldering & Handling document for information about how to use this LED product safely.

GRAPHS

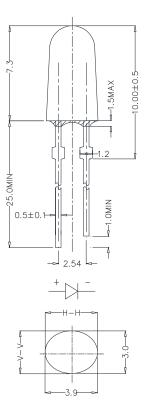
The data below are collected from statistical figures that do not necessarily correspond to the actual parameters of each single LED. Hence, these data will be changed without further notice.



6

MECHANICAL DIMENSIONS

All dimensions are in mm. Tolerance is ± 0.25 mm unless otherwise noted. An epoxy meniscus may extend about 1.5 mm down the leads. Burr around bottom of epoxy may be 0.5 mm max.



NOTES

Lead Frame Materials

Ag-plated and Lead-free Solder-plated iron.

RoHS Compliance

The levels of RoHS restricted materials in this product are below the maximum concentration values (also referred to as the threshold limits) permitted for such substances, or are used in an exempted application, in accordance with EU Directive 2011/65/EC (RoHS2), as implemented January 2, 2013. RoHS Declarations for this product can be obtained from your Cree LED representative or from the Product Ecology section of the Cree LED website.

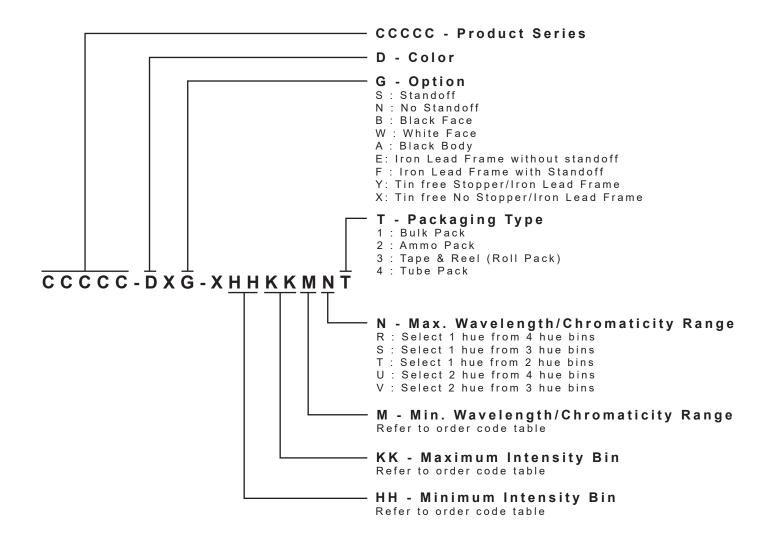
Vision Advisory

WARNING: Do not look at an exposed lamp in operation. Eye injury can result.

KIT NUMBER SYSTEM

Cree LED lamps are tested and sorted into performance bins. A bin is specified by ranges of color, forward voltage, and brightness. Sorted LEDs are packaged for shipping in various convenient options.

Cree LEDs are sold by order codes in combinations of bins called kits. Order codes are configured in the following manner:



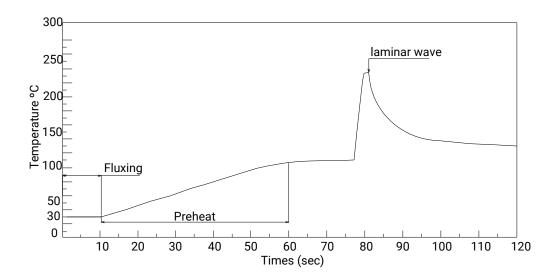
* Please contact our sales representative for ordering information.

SOLDERING GUIDELINES

The LED soldering specification is shown below(suitable for both leaded solder & lead-free solder):

	Manual Soldering	Solder Dipping			
Soldering iron	35 W max	Preheat	110 °C max		
- .	300 °C max	Preheat time	60 seconds max		
Temperature	300 °C max	Solder-bath temperature	260 °C Max		
Soldering time	3 seconds max	Dipping time	5 seconds max		
Position	Not less than 3 mm from the base of the package.	Position	Not less than 3 mm from the base of the package.		

- Manual soldering onto the PCB is not recommended because soldering time is uncontrollable.
- The recommended wave soldering is as below:



- Do not apply any stress to the LED package, particularly when heated.
- Only bottom preheat is suggested & should not preheat on top in order to reduce thermal stress experienced by the LEDs.
- The LEDs must not be re used once they have been extracted from PCB.
- After soldering the LEDs, the package should be protected from mechanical shock or vibration until the LEDs have reached 40 °C or below.
- Precautions must be taken as mechanical stress on the LEDs may be caused by PCB warpage or from the clinching and cutting of the LED leads.
- When it is necessary to clam the LEDs during soldering, it is important to ensure no mechanical stress is exerted on the LEDs.
- Cut the LED lead at normal room temperature. Lead cutting at high temperature may cause failure of the LEDs.
- Please refer to the HB LED Lamp Soldering & Handling document for information about how to use this LED product safely.

PACKAGING

- · The LEDs are packed in cardboard boxes after packaging in normal or anti-electrostatic bags.
- Cardboard boxes will be used to protect the LEDs from mechanical shock during transportation.
- The boxes are not water resistant, and they must be kept away from water and moisture.
- Max 1000 pcs per bulk and Max 3000 pcs per ammo.

Bulk Pack Packaging Type:

Ammo Pack Packaging Type:

